BSG Working Paper Series

Providing access to the latest policy-relevant research





Variation in government responses to COVID-19

BSG-WP-2020/032

Version 13.0

March 2022

П	h	0	m	la	S	Н	a	le
---	---	---	---	----	---	---	---	----

Jessica Anania

Bernardo Andretti de Mello

Noam Angrist

Roy Barnes

Thomas Boby

Emily Cameron-Blake

Alice Cavalieri

Martina Di Folco

Benjamin Edwards

Lucy Ellen

Jodie Elms

Rodrigo Furst

Kaitlyn Green

Beatriz Kira

Maria Luciano

Saptarshi Majumdar

Radhika Nagesh

Anna Petherick

Toby Phillips

Annalena Pott

Julia Sampaio

Helen Tatlow

Samuel Webster

Andrew Wood

Hao Zha

Yuxi Zhana

Adam Wade

Variation in government responses to COVID-19

BSG-WP-2020/032 Version 13.0 11 March 2022

This working paper is updated frequently. Check for most recent version here: www.bsg.ox.ac.uk/covidtracker

The most up-to-date version of technical documentation will always be found on the project's GitHub repo: www.github.com/OxCGRT/covid-policy-tracker

- Dr Thomas Hale, Associate Professor, Blavatnik School of Government, University of Oxford
- Ms Jessica Anania, Research assistant, Blavatnik School of Government, University of Oxford
- Mr Bernardo Andretti de Mello, Research assistant, EBAPE-FGV
- Dr Noam Angrist, Fellow, Blavatnik School of Government, University of Oxford
- Mr Roy Barnes, Research Officer, Centre for Social Research and Methods, The Australian National University
- Mr Thomas Boby, Senior programmer, University of Oxford
- **Ms Emily Cameron-Blake**, Research and policy officer, Blavatnik School of Government, University of Oxford
- **Dr Alice Cavalieri**, Postdoctoral researcher, University of Turin (Italy)
- **Ms Martina Di Folco**, Policy and engagement officer, Blavatnik School of Government, University of Oxford
- **Dr Benjamin Edwards**, Associate Professor, Centre for Social Research and Methods, The Australian National University
- **Ms Lucy Ellen**, Research Officer, Centre for Social Research and Methods, The Australian National University
- Ms Jodie Elms, Project Officer, Blavatnik School of Government, University of Oxford
- Mr Rodrigo Furst, Research assistant, EBAPE-FGV
- Ms Kaitlyn Green, USA subnational lead, Blavatnik School of Government, University of Oxford
- **Dr Rafael Goldszmidt**, EBAPE-FGV, Rio de Janeiro
- Ms Laura Hallas, Research assistant, Blavatnik School of Government, University of Oxford
- Ms Beatriz Kira, Senior researcher and policy officer, Blavatnik School of Government, University of Oxford
- Ms Maria Luciano, Unaffiliated
- Mr Saptarshi Majumdar, Research assistant, Blavatnik School of Government, University of Oxford

- Ms Radhika Nagesh, India subnational lead, Blavatnik School of Government, University of Oxford
- Dr Anna Petherick, Departmental Lecturer, Blavatnik School of Government, University of Oxford
- Mr Toby Phillips, Executive Director, Blavatnik School of Government, University of Oxford
- Ms Annalena Pott, Researcher and policy officer, Blavatnik School of Government, University of Oxford
- Ms Julia Sampaio, Research assistant, Blavatnik School of Government, University of Oxford
- Ms Helen Tatlow, Data Systems Manager, Blavatnik School of Government, University of Oxford
- Dr Samuel Webster
- Mr Andrew Wood, Research assistant, Blavatnik School of Government, University of Oxford
- Mr Hao Zha, China subnational lead, Blavatnik School of Government, University of Oxford
- Dr Yuxi Zhang, Postdoctoral researcher, Blavatnik School of Government, University of Oxford
- Mr Adam Wade, Community Manager, Blavatnik School of Government, University of Oxford

Abstract: COVID-19 has prompted a wide range of responses from governments around the world. There is a pressing need for up-to-date policy information as these responses proliferate, so that researchers, policymakers, and the public can evaluate how best to address COVID-19. We introduce the Oxford COVID-19 Government Response Tracker (OxCGRT), providing a systematic way to track government responses to COVID-19 across countries and sub-national jurisdictions over time. We combine this data into a series of novel indices that aggregate various measures of government responses. These indices are used to describe variation in government responses, explore whether the government response affects the rate of infection, and identify correlates of more or less intense responses.

Recommended citation for this paper: Hale, Thomas, Jessica Anania, Bernardo Andretti de Mello, Noam Angrist, Roy Barnes, Thomas Boby, Emily Cameron-Blake, Alice Cavalieri, Martina Di Folco, Benjamin Edwards, Lucy Ellen, Jodie Elms, Rodrigo Furst, Kaitlyn Green, Rafael Goldszmidt, Laura Hallas, Beatriz Kira, Maria Luciano, Saptarshi Majumdar, Radhika Nagesh, Anna Petherick, Toby Phillips, Annalena Pott, Julia Sampaio, Helen Tatlow, Adam Wade, Samuel Webster, Andrew Wood, Hao Zha, Yuxi Zhang, "Variation in Government Responses to COVID-19" Version 13.0. Blavatnik School of Government Working Paper. 11 March 2022. Available: www.bsg.ox.ac.uk/covidtracker

2

Recommended citation for the dataset: Thomas Hale, Noam Angrist, Rafael Goldszmidt, Beatriz Kira, Anna Petherick, Toby Phillips, Samuel Webster, Emily Cameron-Blake, Laura Hallas, Saptarshi Majumdar, and Helen Tatlow. (2021). "A global panel database of pandemic policies (Oxford COVID-19 Government Response Tracker)." *Nature Human Behaviour*. https://doi.org/10.1038/s41562-021-01079-8

Acknowledgements:

We are grateful to the strong support from students, staff, and alumni of the Blavatnik School of Government, colleagues across the University of Oxford, and partners around the world for contributing time and energy to data collection and the broader development of Oxford COVID-19 Government Response Tracker. We welcome further feedback on this project as it evolves.

1. Introduction

The rapid spread of COVID-19 globally has created a wide range of responses from governments. Common measures include school closings, travel restrictions, bans on public gatherings, emergency investments in healthcare facilities, new forms of social welfare provision, contact tracing, vaccination campaigns, and other interventions to contain the spread of the virus, augment health systems, and manage the economic consequences of these actions. However, governments have varied substantially—both across countries, and often within countries—in the measures that they have adopted and how quickly they have adopted them. This variation has created debate as policymakers and publics deliberate over the level of response that should be pursued and how quickly to implement them or roll them back, and as public health experts learn in real time the measures that are more or less effective.

The Oxford COVID-19 Government Response Tracker (OxCGRT) provides a systematic cross-national, cross-temporal measure to understand how government responses have evolved over the full period of the disease's spread. The project tracks governments' policies and interventions across a standardized series of indicators and creates a suite of composites indices to measure the extent of these responses. Data is collected and updated in real time by a team of over one hundred Oxford students, alumni and staff, and project partners.

This working paper briefly describes the data OxCGRT collects and presents some basic measures of variation across governments. It will be updated regularly as the pandemic and governments' responses evolve, and as the technical specifications of the

database evolve. However, for the most current and up-to-date technical documentation, please refer to our GitHub repository.¹

2. Latest additions to the OxCGRT dataset

In order to ensure that our dataset continues to be of value and benefit to the many researchers, governments and public who use it, we continue to adapt and fine-tune our measurements, indicators and indices. With the rapid development and deployment of COVID-19 vaccines, and keeping in line with our goal of collating COVID-19 policy data, we have made four key changes to the database in 2022:

- 1. Retired fiscal indicators E3, E4, and H4
- 2. Add four new vaccination policy indicators to the OxCGRT dataset.
- 3. Record two policy values in C1-8, H6, H8 for non-vaccinated and vaccinated
- 4. Published subnational data for India and Australia

1. Fiscal indicators

We have stopped updating data on our E3, E4, and H4 fiscal indicators. The data for these indicators will still be present in the CSV files, but they are not being actively updated beyond August 2021. We plan to actively update the H5 fiscal indicator (government investment in vaccine research).

2. Vaccination policy indicators

The V1-4 indicators focus on 53 different groups- by occupation, risk status, and age group.

V1 – Vaccine prioritisation is a categorical indicator that captures eligible and prioritised groups of people (e.g. profession, age, vulnerability, etc.), and shows the the order in which these groups are prioritised for vaccines by their country/region/territory (de jure policy). V2 – Vaccine eligibility/availability (also a categorical indicator) is linked to V1, and indicates which of the prioritised groups are actually eligible to receive the vaccine (de jure policy) and are actively being vaccinated at that time (de facto policy). Unplanned categories can be added to V2 that were not captured or accounted for in V1. V3 – Vaccine financial support captures information on whether vaccines are government funded, or otherwise, in an ordinal scale for each category in V2 that is receiving vaccines. V4- Mandatory Vaccination is a binary indicator which reports the existence of a requirement to be vaccinated for a group of people.

¹ https://github.com/OxCGRT/covid-policy-tracker

Data for the new vaccine policy indicators are available for the national dataset.

Current vaccine policy data for V1-4 can be found on our GitHub repository² in the following formats:

- Raw- OxCGRT_vaccines_full.csv³
- Summary- The main OxCGRT data files contain summary indicators for V1-4⁴, highlighting the presence of prioritisation plans, different groups being vaccinated (healthcare staff, education sector, frontline workers), the cost of vaccination to the individual, and the presence of mandatory vaccination

We have also added two new categories to the four vaccine policy indicators in 2022: Government Officials, and Refugees/Migrants.

3. Differentiated vaccination policy coding

We have published a demo csv⁵ containing this new differentiated coding based on vaccination status. These data are available on our Github scratchpad, along with a demo codebook, interpretation guide, and methodology to detail these changes⁶. This starts from 1 January 2022. This dataset is incomplete, however will be integrated into our main dataset once we are finished building it. If you build scripts relying upon it please be aware it is temporary, and will change format and location in the coming months. We plan to release the full dataset with differentiated vaccination policy coding later in 2022.

This demo csv publishes differentiated policies in place due to vaccination status, for ten indicators (C1-8, H6, and H8). For these ten indicators, this reports the policies either applying to everyone (E), or the policies in place for vaccinated people (V), and for non-vaccinated people (NV).

Accordingly, the Containment and Health, Government Response and Stringency Indices now report four different values:

- 1. Non-vaccinated index
- 2. Vaccinated index
- 3. Average (arithmetic mean of Vaccinated + Non-vaccinated / 2)

² https://github.com/OxCGRT/covid-policy-tracker

³https://github.com/OxCGRT/covid-policy-tracker/blob/master/data/OxCGRT_vaccines_full.csv_

⁴ https://qithub.com/OxCGRT/covid-policy-tracker/blob/master/documentation/codebook.md

⁵https://github.com/OxCGRT/covid-policy-

scratchpad/blob/master/differentiated_vaccination_policies/OxCGRT_differentiated.csv

⁶ https://github.com/OxCGRT/covid-policy-scratchpad/tree/master/differentiated vaccination policies

4. Population-weighted average (based on the proportion of the population vaccinated).

4. India and Australia subnational data

We are also pleased to announce the addition of sub-national data for both India and Australia.

For India, this includes Containment and Health indicators for all sub-national levels of administration, i.e. the 28 Indian states and 8 Union Territories of India. The data for these **36** Indian states and Union Territories (STATE_TOTAL) and the central government of India (NAT_TOTAL) can be downloaded from our GitHub repository.⁷

For Australia, this data covers **8** States and Territories of Australia, the national government of Australia and **14 city level** regions. The data for these **8** Australian States and Territories (STATE_TOTAL), and **14 city level** regions (CITY_WIDE) and the central government of Australia (NAT_TOTAL) can be downloaded from our GitHub repository.⁸

3. Data and measurement

OxCGRT reports publicly available information on 21 live indicators, 3 retired fiscal indicators, and a miscellaneous notes field (see Table 1) of government response organised into five groups:

- C containment and closure policies
- E economic policies
- H health system policies
- V vaccination policies
- M miscellaneous policies

The indicators are of four types:

- **Ordinal**: These indicators measure policies on a simple scale of severity / intensity. These indicators are reported for each day a policy is in place.
 - Many have a further flag to note if they are "targeted", applying only to a sub-region of a jurisdiction, or a specific sector; or "general", applying

⁷ https://github.com/OxCGRT/covid-policy-tracker

⁸ https://github.com/OxCGRT/covid-policy-tracker

throughout that jurisdiction or across the economy. (Note, the flag for indicators E1 and H7 means something different.)

- **Numeric**: These indicators measure a specific number, typically the value in USD. These indicators are only reported on the day they are announced.
- **Text**: This is a "free response" indicator that records other information of interest.
- Categorical: These indicators have a range of eligible categories to select, and in some instances, rank (i.e. vaccine prioritisation/eligibility policies).
- **Binary:** This measures the presence (1) or absence (0) of a requirement to be vaccinated for certain groups

All observations also have a "notes" cell that reports sources and comments to justify and substantiate the designation.

Table 1: OxCGRT Indicators

(See appendix for detailed descriptions and coding information.)

ID	Name	Туре	Targeted/ General?	Differentiation based on vaccination status?			
Cont	Containment and Closure						
C1	School closing	Ordinal	Geographic	Yes			
C2	Workplace closing	Ordinal	Geographic	Yes			
СЗ	Cancel public events	Ordinal	Geographic	Yes			
C4	Restrictions on gathering size	Ordinal	Geographic	Yes			
C5	Close public transport	Ordinal	Geographic	Yes			
C6	Stay at home requirements	Ordinal	Geographic	Yes			
C7	Restrictions on internal movement	Ordinal	Geographic	Yes			
C8	Restrictions on international travel	Ordinal	No	Yes			
Econ	omic Response						
E1	Income support	Ordinal	Sectoral	No			
E2	Debt/contract relief for households	Ordinal	No	No			

E3	Fiscal measures	Numeric	No	-			
E4	Giving international support	Numeric	No	-			
Healt	Health Systems						
H1	Public information campaign	Ordinal	Geographic	No			
H2	Testing policy	Ordinal	No	No			
Н3	Contact tracing	Ordinal	No	No			
H4	Emergency investment in healthcare	Numeric	No	•			
H5	Investment in Covid-19 vaccines	Numeric	No	No			
Н6	Facial coverings	Ordinal	Geographic	Yes			
H7	Vaccination Policy	Ordinal	Cost	No			
Н8	Protection of elderly people	Ordinal	Geographic	Yes			
Vacc	ine Policies						
V1	Vaccine prioritisation	Categor ical	No	No			
V2	Vaccine eligibility/availability	Categor ical	No	No			
V3	Vaccine financial support	Categor ical	No	No			
V4	Mandatory vaccination	Binary	No	No			
Misce	Miscellaneous						
M1	Other responses	Text	No	n/a			

Data is collected from publicly available sources such as news articles and government press releases and briefings. These are identified via internet searches by a team of over one hundred Oxford University students and staff. OxCGRT records the original source material so that coding can be checked and substantiated.

All OxCGRT data is available under the Creative Commons Attribution CC BY standard.

OxCGRT has added new indicators and refined old indicators as the pandemic has evolved. Future iterations may include further indicators or more nuanced versions of existing indicators.

4. Relation between national and sub-national data

OxCGRT includes data for nearly all countries, territories, and regions in the world. ¹⁰ It also includes subnational-level data for selected countries, currently Brazil¹¹ (all states, the Federal District, state capitals and the next largest city that is not geographically connected to the state capital), the United States¹² (all states plus Washington, DC and a number of territories), Canada¹³ (all provinces and territories), the United Kingdom¹⁴ (the four devolved nations), China (all provincial level administrations), Australia (all states and territories), and India (all states and Union Territories).

OxCGRT data are typically used in three ways. First, and primarily, to describe all government responses relevant to a given jurisdiction. Second, less commonly, to describe policies put in place by a given level and lower levels of government. And third, they are used to compare government responses across different levels of government. To distinguish between these uses, different published versions of OxCGRT data are tagged in the database.

In the main dataset, all observations are tagged with a _TOTAL suffix as they simply represent the total package of policies that apply to residents in that jurisdiction. For example, observations labelled "BRA NAT_TOTAL" describe Brazil as a whole.

The jurisdiction label "WIDE" refers to policies put in place by a given level and lower levels of government. "WIDE" observations therefore do not incorporate general policies from higher levels of government that may supersede local policies. For example, if a country has an international travel restriction that applies country-wide,

⁹ For a description of these changes, see this link.

¹⁰ The designations employed and the presentation of the material do not imply the expression of any opinion whatsoever on the part of OxCGRT concerning the legal status of any country, territory, city or area or of its authorities, or concerning the delimitation of its frontiers or boundaries. We code the policies of the de facto controlling authority of a jurisdiction without prejudice to conflicting authority claims.

¹¹https://www.bsg.ox.ac.uk/research/publications/brazils-fight-against-covid-19-risk-policies-and-behaviours

https://www.bsg.ox.ac.uk/research/publications/variation-us-states-responses-covid-19

¹³https://www.bsg.ox.ac.uk/research/publications/variation-canadian-provincial-and-territorial-responses-covid-19

¹⁴https://www.bsg.ox.ac.uk/research/publications/variation-response-covid-19-across-four-nations-united-kingdom

this would not be registered. Continuing to examine the case of Brazil, the data recorded for "BR_SC STATE_WIDE" would include any policies made by the state government of Santa Catarina in Brazil plus policies from municipal governments (eg. cities) within Santa Catarina, but not policies from the Brazilian federal government.

The jurisdiction label "GOV", indicates that observations include only policies instigated by a particular level of government; higher- or lower-level jurisdictions do not inform this coding.

As noted, in the main OxCGRT dataset, we show the total set of policies that apply to a given jurisdiction: TOTAL. Specifically, in the main dataset, this means that we replace subnational-level responses with relevant national government (NAT_GOV) indicators when the following two conditions are met:

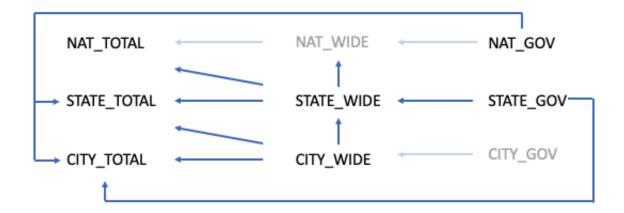
- The corresponding NAT_GOV indicator is general, not targeted, and therefore is applied across the whole country
- The corresponding NAT_GOV indicator is equal to or greater than the STATE_WIDE or STATE_GOV indicator on the ordinal scale for that indicator

In this way, NAT_TOTAL and STATE_TOTAL measures in the core dataset are comparable, in that they show the totality of policies in effect within a given jurisdiction.

Note that STATE_WIDE observations at the subnational level, which code the totality of policies at a given level of government and its sub-levels, also capture policies that the national government may specifically target at a subnational jurisdiction. This is the case, for example, if a national government orders events to close in a particular city experiencing an outbreak. These kinds of policies are not inferred from NAT_GOV but coded directly at the sub-national level.

The logical relationships between TOTAL, WIDE, and GOV observations are summarized in Figure 1, below. From right to left, GOV observations describe only the responses a given level of government takes, and so are not informed by any other types or levels of observations. WIDE observations, which capture all policies at a given level of government and its sub-components, are informed by GOV observations at the same level and WIDE observations at lower levels, with the latter registering as targeted policies (T). TOTAL observations, in turn, capture all policies that apply to a given level of government. As such, they are informed by both GOV and WIDE observations, and by higher and lower levels of government. Lower level TOTAL observations register as targeted policies in higher level TOTAL observations (T), and higher level TOTAL observations only apply to lower level TOTAL observations if they are general (G). Note that CITY_GOV and NAT_WIDE are not typically used, since these are functionally equivalent to CITY_WIDE and NAT_TOTAL, given that we do not consider units below city level or above national level.

Figure 1: Relationship between TOTAL, WIDE, and GOV observations for different levels of government



On our GitHub repositories, these different types of data are available in three groups:

- Master repository: NAT_TOTAL for all countries and STATE_TOTAL for Brazil, US, Canada, UK and China
- 2. USA: NAT GOV and STATE WIDE
- 3. Brazil: NAT_TOTAL, NAT_GOV, STATE_TOTAL, STATE_WIDE, STATE_GOV, CITY_TOTAL, and CITY_WIDE (which in Brazil is equal to CITY_GOV)
- 4. UK: NAT_TOTAL, STATE_TOTAL (for each of the 4 nations, due to the unique nature of the devolved powers of the UK)
- 5. Canada: NAT_TOTAL and STATE_TOTAL
- 6. China: NAT TOTAL and STATE TOTAL
- 7. Australia: NAT_TOTAL, NAT_GOV, STATE_TOTAL, and CITY_WIDE
- 8. India: NAT_TOTAL and STATE_TOTAL

<u>Table 2: Currently available OxCGRT data across different levels of government and types of observations</u>

|--|

¹⁵ This _TOTAL dataset is hand-coded at the national level, and at other subnational levels (ie. STATE_TOTAL and CITY_TOTAL) it combines the other datasets to report the overall policy settings that apply to residents within the jurisdictions.

<u>National</u>	187+ countries	N/A ¹⁶	 USA federal government Brazilian federal government Canada federal government UK central government China central government Australian federal government India central government
State/province	 USA: 50 states and Washington DC Brazil: 26 states and the Federal District UK: 4 devolved nations Canada: 13 provinces and territories China: 31 provinces Australia: 8 states and territories 	 USA: 50 states and Washington DC Brazil: 26 states and the Federal District Australia: 8 states and territories India: 28 states and 8 Union Territories 	 Brazil: 26 states and the Federal District Australia: 8 states and territories India: 28 states and 8 Union Territories

¹⁶ NAT_WIDE does not exist. The "WIDE" label refers to data that ignores policies implemented by higher levels of government (eg. reporting policies that apply to a state without including federal government policies). There are no higher levels of government above National, so any NAT_WIDE record would simply duplicate NAT_TOTAL.

	• India: 28 states and 8 Union Territories		
City	 Brazil: 27 state capital cities and 27 second cities Australia: 7 state and territory capital cities and 7 rest of states and territories 	 Brazil: 26 state capital cities, Brasilia, and 26 second cities Australia: 7 state and territory capital cities and 7 rest of states and territories 	N/A ¹⁷

5. Policy indices of COVID-19 government responses

Governments' responses to COVID-19 exhibit significant nuance and heterogeneity. Consider, for example, C1, school closing: in some places, all schools have been shut; in

¹⁷ In practice, we would not record CITY_GOV. The data recorded as CITY_WIDE would include only decisions made by city governments and any lower level governments (if they existed), while ignoring policies from state and national governments.

other places, universities closed on a different timescale than primary schools; in other places still, schools remain open only for the children of essential workers. Moreover, like any policy intervention, their effect is likely to be highly contingent on local political and social contexts. These issues create substantial measurement difficulties when seeking to compare national responses in a systematic way.

Composite measures – which combine different indicators into a general index – inevitably abstract away from these nuances. This approach brings both strengths and limitations. Helpfully, cross-national measures allow for systematic comparisons across countries. By measuring a range of indicators, they mitigate the possibility that any one indicator may be over- or mis-interpreted. However, composite measures also leave out much important information, and make strong assumptions about what kinds of information "counts." If the information left out is systematically correlated with the outcomes of interest, or systematically under- or overvalued compared to other indicators, such composite indices may introduce measurement bias.

Broadly, there are three common ways to create a composite index: a simple additive or multiplicative index that aggregates the indicators, potentially weighting some; Principal Component Analysis (PCA), which weights individual indicators by how much additional variation they explain compared to the others; Principal Factor Analysis (PFA), which seeks to measure an underlying unobservable factor by how much it influences the observable indicators.

Each approach has advantages and disadvantages for different research questions. In this paper we rely on simple, additive unweighted indices as the baseline measure because this approach is most transparent and easiest to interpret. PCA and PFA approaches can be used as robustness checks.

This information is aggregated into a series of four policy indices, with their composition described in the appendix.

- Government Response Index (GRI)
- Stringency Index (SI)
- Containment and Health Index (CHI)
- Economic Support Index (ESI)

In the demo differentiated coding csv¹⁸, we publish four values for the GRI, SI, and CHI as described in page 5 of this document.

Each index is composed of a series of individual policy response indicators. For each indicator, we create a score by taking the ordinal value and subtracting an extra half-

¹⁸ https://github.com/OxCGRT/covid-policy-scratchpad/blob/master/differentiated_vaccination_policies/OxCGRT_differentiated_csv

point if the policy is general rather than targeted, if applicable. We then rescale each of these by their maximum value to create a score between 0 and 100, with a missing value contributing 0.19 These scores are then averaged to get the composite indices (Figure 1).

Importantly, the indices should not be interpreted as a measure of the appropriateness or effectiveness of a government's response. They do not provide information on how well policies are enforced, nor does it capture demographic or cultural characteristics that may affect the spread of COVID-19. Furthermore, they are not comprehensive measures of policy. They only reflect the indicators measured by the OxCGRT (see Table 1), and thus will miss important aspects of a government response. For instance, the "economic support index" does not include support to firms or businesses, and does not take into account the total fiscal value of economic support. The value and purpose of the indices is instead to allow for efficient and simple cross-national comparisons of government interventions. Any analysis of a specific country should be done on the basis of the underlying policy, not on an index alone.

¹

¹⁹ We use a conservative assumption to calculate the indices. Where data for one of the component indicators are missing, they contribute "0" to the Index. An alternative assumption would be to not count missing indicators in the score, essentially assuming they are equal to the mean of the indicators for which we have data for. Our conservative approach therefore "punishes" countries for which less information is available, but also avoids the risk of overgeneralizing from limited information.

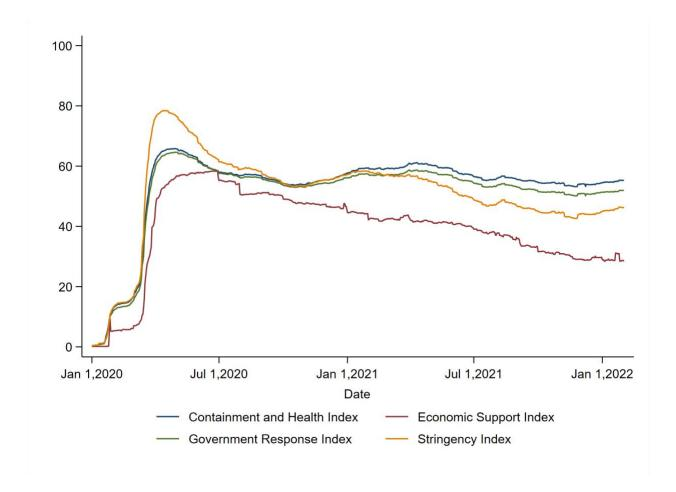
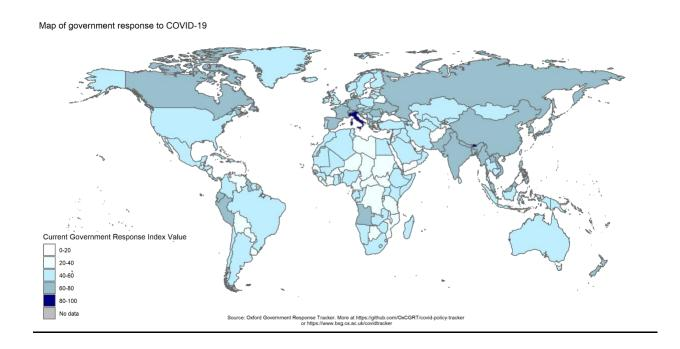


Figure 2: Global mean index values for over 180 countries over time

6. Variation in government responses

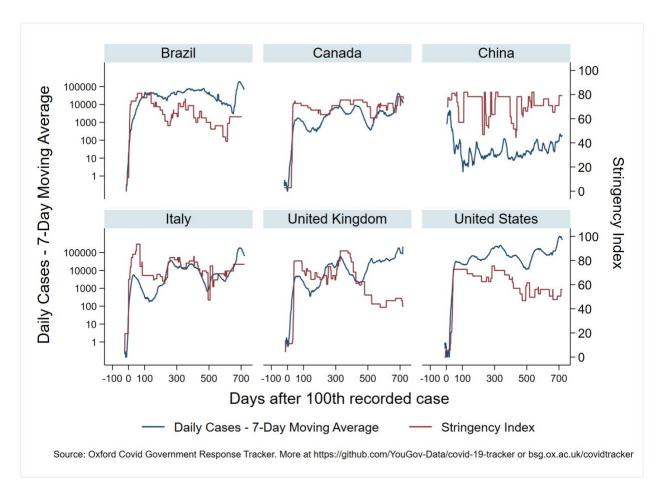
How have governments' responses varied? In general, government responses have become stronger over the course of the outbreak, particularly ramping up over the month of March (see Figure 2). However, variation can be seen across countries (Figure 3). This variation is becoming less pronounced over time as more countries implement comprehensive suites of measures.

Figure 3: COVID-19 Government Response Index by country, 23 January 2022



We expect the response measures to broadly track the spread of the disease. However, the rate at which such measures are adopted plays a critical role in stemming the infection. Relying on data primarily collated by the European Centre for Disease Control, Figure 4 compares the moving average rate of confirmed COVID-19 cases (the purple line, note the logarithmic nature of the scale) since the first reported death to changes in a country's government response index (the red line). Some governments immediately ratchet up measures as an outbreak spreads, while in other countries the increase in the stringency of responses lags the growth in new cases.

<u>Figure 4: Reported 7 day moving average rate of COVID-19 cases and Stringency Index, selected countries</u>



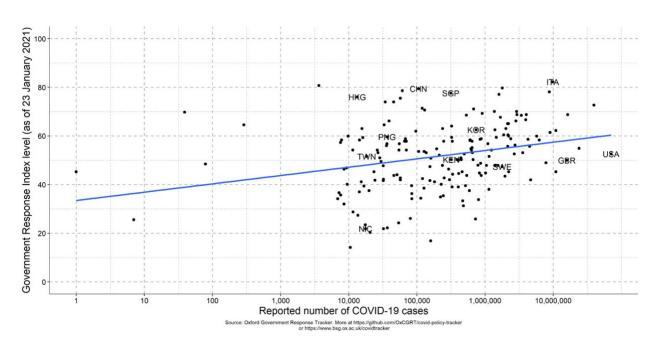
Differential responses can also be seen across the entire period. One measure of interest is the Response-Risk Ratio, which compares a government's response to the risk it faces. Risk is difficult to measure, since the number of cases recorded is in part a function of how much testing is carried out, which itself is a measure that will co-vary to some extent with the overall government's response index (being that testing is reflected in indicator H2). The number of deaths is less correlated with testing regime (but still dependent on how each country defines COVID-19 deaths).

Figure 5 presents the Response-Risk Ratio operationalised as the maximum level of government response a country has reached compared to the total number of cases in that country. Countries above the line can be interpreted as having more stringent measures than the average country (or at least, have enacted measures on a greater number of dimensions to a higher degree), given their number of confirmed cases. Conversely, countries below the line show a lower level of policy action than the average country given their number of confirmed cases. Thus, the closer a country is to

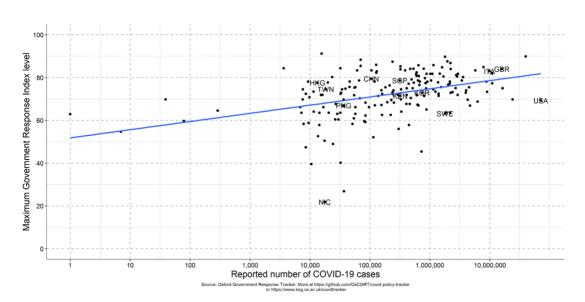
the top-left corner of Figure 5, the higher the level of their response in light of the risk it faces, and conversely, the closer a country is to the bottom-right corner, the smaller its response given its risk. Over time, we are observing more countries implement a larger response at a lower case load.

Figure 5: Response-Risk Ratio

a. Current (as of January 23 2022, GRI vs COVID cases)



b. Maximum GRI vs COVID cases



7. Conclusion

As governments continue to respond to COVID-19, it is imperative to study what measures are effective and which are not. While the data presented here do, of course, not measure effectiveness directly, they can be useful input to studies that analyse factors affecting disease progression. OxCGRT seeks to contribute to this knowledge gap by providing comparable measures of individual policy actions, as well as several comparable aggregate indices. We find significant variation in both the measures that governments adopt and when they adopt them. Going forward, governments will benefit from adopting an evidence-based approach to the measures they deploy.

OxCGRT will continue to evolve over the coming months as the pandemic progresses. We envision not only updating the data on a regular basis, but also refining and improving the indicators we record for each country. The most up-to-date technical documentation can always be found on our GitHub repository.²⁰

It is our hope that scholars, medical professionals, policymakers, and concerned citizens will make use of the OxCGRT data to enhance all countries' responses to the COVID-19 pandemic. We welcome constructive feedback and collaboration on this project as it evolves.

20

²⁰ https://github.com/OxCGRT/covid-policy-tracker

Data collection team

Allen Haugh

Anita Pant

Anjali Viswamohanan

Abeba Aleka Kebede Ankit Raj Adel Molnar Ann Hagen Adil Sayeed Anna Bruvere

Aditya Lolla Anna Paula Ferrari Matos

Adrian Wang Xinting Anna Petherick Ahmed Safar Anna Welsh Aidana Arynbek Annalena Pott Akhila Kadgathur Jayaram Annamarie Candler

Alejandrina Cripovich Anneloes Hoff

Alex Zhuang Annika Browne

Alexsander Silva Farias Anthony Sudarmawan Alfie Killigrew Anupah Makoond Alfredo Ortega Anushka Shah

Ali Arsalan Pasha Siddiqui Ariana Detmar Alice Cavalieri Aria Hatibie Alice Eddershaw Arkar Hein Alice Graham Arthur Lau Alice Secheresse Asiya Zaidia

Alice Vodden Ayan Habane Alina Romani Pozo Ayanna Griffith Aline Tognini Aysegul Elbasi Babu Ahamed

Bárbara Prado Simão Alonso Moran de Romana Ana Lucia Villagran Barbara Roggeveen Anandam Sarcar Barbora Bacyte André Houana Bat-Orgil Bat-Erdene

André Parente Houang Beatriz Cristina Rodrigues Silva

Andrea Garaiova Beatriz Franco Andrea Klaric Beatriz Kira

Andrea Salhuana Bellodas Beatriz Pioltine Macedo Costato

Ben Luria Andreea Anastasiu Andrew Brown Ben Weber Andrew lupati Benjamin Ignac Andrew Read Benjamin Parker Andrew Wood Benjamin Peart Andrey Krachkov Bilal Majeed Anika Buch Bill McCluskey

Anindita K. Listya Blessing Oluwatosin Ajimoti Bolorerdene Battsengel

Bpriya Lakshmy Tbalasubramaniam

Bronwyn Gavine

Cristhian Pulido Bruna Maria da Silva Ruys Cynthia Waliaula Bruno da Cunha de Oliveira Dagny Ahrend

Bruno Stucchi Dan Fay

Bugei Nyaosi Dan Grinevics Caitlin Sarro Dan Mocanu Callum Rvan Dane Alivarius Camilla Sacchetto Dang Dao Nguyen Camille Bedard-Gauthier

Daniel Pereira Cabral Carla Almeida da Vila Daniela Costanzo

Daniela Ferraz Bertholini Carlos Danquer Amaral

Carolina de Medeiros Queiroz Daniela Mayerova Carolina Martinelli Daphne Nakawesi

Carolina Scherer Beidacki Dar-Yin Li

Caroline Bendl Dário Kuteev Moreira

Caroline Carthy Davi Mamblona Marques Romão

Connor Lyons

Cornelia Santoso

Caroline Frassão Davi Mancebo Fernandes

Caroline Weglinski Davi Romão David Johnson Cassy Inman Catherine O'Donnell David McKinnon Celso Antônio Coelho Júnior Dayane Ferreira

Chandra Sekhar Viswanadha Débora Nery Schwartz

Changyu (Erin) Yan Déborah Palacio do Sacramento

Charles Pinon Delgermaa Munkhgerel

Charlotte Newton Delia Tegnalia

Charlotte Rougier Denilson Sogres Gomes Junior

Chenxi Zhu Derek Messling Chloe Axford Dhruv Shetty

Chloë Mayoux Diana Ivonne Rodriguez Sanchez

Christian Ferreiro Diane Brandt Christian Lumley Digvijay Patil

Christopher Yoannou Diogo Mussalem Smethurst

Chuyun Dai Dita Listya

Clara Pavillet **Dorothee Sartorius** Clara Portwood Dr Grace Mzumara Clarissa Fisher **Edmund Derby**

Eduardo Sebastián Pimentel Rebaza Clarissa Lim

Claudia Sedano Edward O'Brien Eera Fatima Bangi Clea Boorman

Clemence Verbrugghe Ehsan Rafian Elaine Fung Gautam Dambekodi Eleanor Altamura Gemma Mortell

Elena Terenzi

Elisa Codonho Premazzi

Elisabeth Mira Rothweiler

Elisangela Oliveira de Freitas

Gentra Moneil

George Sheppard

Giulia Biasibetti

Giulia Pirolo

Grace Mzumara

Ellen Sugrue Grace Xu

Emily Cameron-Blake Guilherme Macedo
Emily Nguyen Guilherme Ramos
Emma Leonard Guillermo Miranda

Emmanuel Mawuli Abalo Gustavo Henrique Luz Silva

Enyuan Zhang Haiming Wu Ergon Cugler de Moraes Silva Haiyun Deng

Eric Cheng
Erin Kanzig
Erin Kanzig
Eshitha Vaz
Ethan Teo
Hakeem Onasanya
Hakim Ronaque
Hala Sheikh Al Souk
Hannah Klim

Einan Teo Hannan R Evan DeTurk Hao Zha

Fabiana da Silva Pereira Harikharan Krishnaraju

Farah Sayad Harriet Williams
Fatima Zehra Naqvi Hatim Hussain
Felipe Dias Gonçalves Heather Walker
Felipe Natil Martins Moreira Helen Tatlow

Felipe Paiva Pinto

Helene Jow

Felipe Rodrigues Monteiro Helórya Santiago de Souza Femi Adebola Henrique Oliveira da Motta

Fernanda Assunção Tiraboschi Henry Annan

Fernanda Bouzan Cardoso Hermann Fernandes Pais

Finn Klebe Himangshu Kumar

Francesca Basile

Hiu Hung Tse
Hong Zeng

Francesca Lovell-Read Horácio Figueira de Moura Neto

Francesca Valmorbida McSteen Hui Zhou
Francesco Moiraghi Huma Zile
Frederic Michaelsen Hunter McGuire

Gabriel de Azevedo Soyer Hyerean Yoo Gabriel Dowuona Ifigenia Xifre Villar

Gabriel Podesta Ikram Byah Gabriel Rossini Ilya Zlotnikov

Gabriella Henrique Targino Monteiro Inaara Gulamhussen Gaia Lisi Inaara Sundargy

Garima Rana India Clancy

Ingrid Maria Johansen

Isabel Jorgensen

Isabel Seelaender Costa Rosa

Isabela Abade Granzieri

Isabela Blumm

Isabella Borges Ávila

Isabelye dos Santos Mendes

Israa Mohammed Iyone Agboraw

Jai Wei

Jaime Weber
Jake Lerner
James Balzer
James Fox
James Green
Jason Larson

Javier Pardo-Diaz Jay Harley

Jeanna Kim Jenna Hand Jennifer Gunther

Jeremy Ng Jes Shultz Jess Barreto

Jennifer Lim

Jessica Anania

Jialin Xi Jianjun Wu Jiayi Deng Jiayi Ll

Jilin Zeng Jimmy Kwong

Jinmeng Zhang Jinheon Baek

Joan Coloma Joanna Klimczak

João Claudio Faria Machado

João Ferreira da Silva João Gabriel de Paula Resende Joao Monteiro João Paulo de Jesus Martins

João Pires Mattar Johannes Dommnich John Miller

Jonathan Chan

Jonathan David Roberts

Jonty Redman Joohee Uhm Jorge Luis Revilla

José Renato Venâncio Resende

Joseph Ssentongo

Joy Carveth

Juan David Gutierrez

Judy Cossins Judy Nguyen Juhi Kore

Julia Abrahão Homsi

Julia de Menezes Sampaio

Julia Sawatzky

Juliana Bueno Refundini Juliana Moura Bueno

Juliana Novaes Julie Laura Mermet

Juliet O'Brien
Junu Shrestha
Ka Yu Wong
Kaisa Saarinen
Kaitlyn Green
Kala Pham

Kalkidan Belayneh Kangning Zhang Karoline Becker Kasia Whitaker

Katherine McCreery Katherine Tyson

Katiana dos Santos Telefora

Katrina Marina Katy Aymar Kaushal Jain Kaushalya Gupta

Keliang Zeng
Kelly Daniels
Kelly Kon
Kevin Parham
Kirandeep Bal

Kristie Jameson Luiz Philipe de Souza Ferreira

Kumar Shastry Luma Mundin Costa

Kurt Sant Luyao Ren

Lam Quynh Vo Maebh Gallagher
Lama Khaiyat Maha Al-Areeqi
Lana Ahmad Malin Bornemann
Larissa Cristina Margarido Manikantha Nataraj

Laura Angelica Chavez-Varela Manikarnika Dutta Dutta

Laura Chamberlain Manjit Nath

Laura de Lisle Marcela Mello Zamudio Laura dos Santos Boeira Marcela Reynoso Jurado

Laura Hallas Marcela Costa Marinho
Leana Diekmann Marcelo Arruda Candido
Leanne Giordono Marco Antonio Silva Costa

Leen Aghabi Marco Aurelio Mayer Duarte Neto

Lei Wang Mareeha Kamran Leire Gonzalez Yubero Margie Morrison

Leonie Lam

Maria Carolina Gachido

Leslie Fraser

Maria Clara Leme de Oliveira

Letícia Barbosa Plaza María de los Ángeles Lasa Letícia de Araújo Dias Maria Leticia Claro

Letícia Figueiredo Collado Maria Luciano

Lia Stefanovich Maria Luisa Piatti
Lian Najami Maria Luíza Barreto Cazumbá

Liene Kaori Asahi Baptista Maria Paz Astigarraga Baez

Lilas Mercuriali Maria Puolakkainen
Liliana Estrada Galindo Maria Widiastuti

Lin Shi
Linrui Zhong
Mariam Baheem
Mariami Jintcharadze

Lione Alushula Mariana Costa Oliveira Morais

Liu Victoria Yang Mariana Lima Maia

Liu Zhang

Mariana Victoria Braga Resende

Livius Dimitrius

Mariana Latuma

Liviu Dimitriu Marianne Lafuma Lorena G Barberia Marie Mavrikios

Louisa-Madeline Singer Marília Camargo Miyashiro

Lucas André Grejo Almendra Marina Fernandes Bispo de Siqueira

Lucia Soriano Mark Deakin
Lucy Ellen Marryam Ishaq

Lucy Goodfellow

Luiz Eduardo Barbieri Bedendo

Luiz Guilherme Roth Cantarelli

Luiz Gustavo Machado Cruz

Martina Lejtreger

Marwa Ghoname

Maryann Heil Natalia Elizabeth Espinola Lopez

Mateus Bernardes dos Santos Nate Dolton-Thornton

Mateus Henrique Müller Nathan Felipe Caetano da Silva

Matheus da Silveira Maia Nathaniel Dolton-Thornton

Matheus Mariano Natsuno Shinagawa Matheus Porto Lucena Neenah Young

Matheus Ricardo Gonçalves Barbosa Negin Shahiar

Matilde Stronell Nicholas Wan

Maurice Kirschbaum Nicole Guedes Barros

Mauricio Montelongo Quevedo Nicole Gump Mauricio Nardi Valle Nicole Nanci Maxime Bourdier Nikhil Tekwani Mayra Henrique de Melo Nina Desgranges

Megan McDowell Noam Angrist

Melissa Leon PonsNomondalai BatjargalMelissa TohNupur Suhas BhiseMelody LeongOksana MatiiashMeskerem Aleka KebedeOlga Romanova

Michael Chen Olivia Route
Michelle Chan Onkar Deep

Michelle Sharma Pamela Gongora Salazar

Mikafui Dzotsi Pamela Quevedo Joia Duarte da Costa

Mikhela Bayes Paola Del Carpio Ponce
Mildred Aziengbe Paola Schietekat Sedas

Minah Rashad Paraskevas Christodoulopoulos

Minsoo Bae Patricia Silva Castillo

Mirava Yuson Patrick Rehill
Miriam Pittalis Paul Anderson
Monika Pyarali Paul Lawson

Morgan Grobin

Moza Ackroyd

Muhammad Ali

Muktai Panchal

Myank Mawar

Pedro Arcain Riccetto

Pedro Riquelme Gonzalez

Pedro Santana Schmalz

Pollyana Pacheco Lima

Prabhakar Chandramouli

Nadia NasreddinPrakrit PrasadNadine DogbePranav BhatiaNan ChenPrarthna SrivastavaNaol Balema GemechPraveen Rajendran

Nasra Habane Precious Oluwadara Olajide

Natalia Brigagão Prianka Rao

Natália Colvero Maraschin Primrose Adjepong

Natália de Paula Moreira Priya Lakshmy Tbalasubramaniam

Priyanka Bijlani Purna Chandra Panda

Qianyi Ye Qing Yang

Qingling Kong Qiyuan Dong

Quynh Lam Vo (Lam)

Rachel Dixon
Rachelle Koch
Rafa Andre Silva
Rafael Goldszmidt
Rahima Hanifa
Rancy Chadha
Randy Taufik

Raymond Pottebaum Rayssa Deps Bolelli Rene' Landers Rhona Rahmani

Ricardo Miranda Rocha Leitao

Richard Florance

Richard James Chapler, Jr.

Robert Gorwa Roda Mohammed

Rodrigo Furst de Freitas Accetta

Rose Wachuka Macharia

Rotimi Elisha Alao

Roxana Tatiana Flores Ibarra

Roy Barnes Ruolan Xie Rushay Naik

Ruwa Mahdi Sa'id Gaya Saba Mahmood

Sagar Grewal

Safa Khan

Sakina Bano Mendha

Salim Salamah

Sam Webster Samantha Harris Samson Leung Samuel Kidane Samuel Smith San Jameson Sandra Nwaobi

Sandra Sajeev

Saptarshi Majumdar

Sara Sethia Sasidhar Gali

Scarlett Harbin-Owens

Scott Latham
Scott McCullers
Sena Pradipta
Serene Singh
Seun B. Adebayo
SeungCheol Ohk
Seungeun Yi

Shabana Basij-Rasikh Shane Fitzsimons Shannon Costello Shannon Murray Shannon Smith Sharon Farrell

Shelly Lim

Shengchang Zhang

Shirley Chen Shiwen Lai Shoaib Khan Shubo Zhang

Siddharth K Prakash

Silvia Shen Simon Powell Simphiwe Stewart

Siqi Liu Siu Cheng Siyang Jiang Sonya Amin

Sophie Pearlman Soumaya Belaid

Stefaan Sonck Thiebaut

Stefan Holzheuser Stephanie Guyett Stephen Hayes Suganthan Asokan

Suryodeep Mondal

Swathi Rayasam

Syed Shoaib Hasan Rizvi

Sze Oh

Sze Tung Lam

Taís Pelinson Gomes da Silva

Tamoi Fujii Tania Calle Tanvah Hameed

Tatianna Mello Pereira da Silva

Tatsuya Yasui

Tayná Mendes

Tebello Qhotsokoane

Teresa Soter Henriques

Terrence Epie Teruki Takiguchi

Tetsekela Anyiam-Osigwe Thayla Bicalho Bertolozzi Thayslene Marques Oliveira

Theo Bernard

Thi Yen Chi Nguyen

Thiago William Pereira Barcelos

Thomas Benson Thomas Birdseye Thomas Boby

Thomás Castanheira Manfrinatti Thomas Mbuotidem Jeremiah

Thomas Rowland

Thomas Stubbs

Tilbe Atav Tim Nusser Tina Chim

Tiphaine Le Corre Tiwa Ighomuaye Toby Phillips

Tom Hale Trevor Edobor Twan van der Togt Ubah Daahir

Ulla Mikkelsen Ulrike Gruber-Gremlich

Ursula Panzner Ursule Demael Uttara Narayan Vedant Shukla

Veronique Gauthier Vian Wagatsuma

Victor Mtaki

Victoria Cavero

Vijay Krishna Palepu Vinicios Javaroni

Vinícius Sanches Pontirolle

Vinicius Tadeu Silvério dos Santos

Viviane de Assis Ignacio

Walter Vinicius Ribeiro Cancelieri

Wei Sean Melvin Tina

Will Bennett
Will Marshall
William Dowl

William Dowling William Hart Winni Yang Xema Pathak Xiangyun Ren

Xingyan Lin Xingyue Yang Xinrui Wang Yanjun Lu

Yanying Lin Yaowen Deng Yash Kamath

Yasmin de Sousa Pinheiro

Ye Chen Yexuan Zhu Yinqiu Zheng Yishan Yuan Yiwen Sun Yiwen Zhang

Yiwen Zhang
Yixin Pu
Yizhou Pan
Yueying Zhang
Yulia Taranova
Yuxi Zhang
Yuxin Ma

Zachary Adnane Zachary Parsons Zara Abdurahaman Zara Raheem Zelie Kasten Zhengyu Zhang Zijia Tan Zile Huma Zilin Tu Ziqi Zhou Ziqing Huang Zixuan Fu Ziya Utku Karadeniz Ziyue Chen Zoe Lin Zoha Minal Imran Zongyue Liu Zunaira Mallick

Codebook

This coding scheme is tweaked and revised from time-to-time. Please refer to our GitHub repository for the most up-to-date technical documentation: https://github.com/OxCGRT/covid-policy-tracker/blob/master/documentation/codebook.md

Closures and containment

ID	Name	Description	Measurement	Coding instructions
C	School closing	Record closings of schools and universities	Ordinal scale + binary for geographic scope	0 - No measures 1 - Recommend closing, or all schools open with alterations resulting in significant differences compared to usual, non-Covid-19 operations 2 - Require closing (only some levels or categories, eg just high school, or just public schools) 3 - Require closing all levels No data - blank 0 - Targeted 1 - General No data - blank
C 2	Workplace closing	Record closings of workplaces	Ordinal scale + binary for geographic scope	0 - No measures 1 - recommend closing (or work from home) 2 - require closing (or work from home) for some sectors or categories of workers 3 - require closing (or work from home) all-but-essential workplaces (e.g. grocery stores, doctors) No data - blank 0 - Targeted 1 - General No data - blank
C 3	Cancel public events	Record cancelling public events	Ordinal scale + binary for geographic scope	0- No measures 1 - Recommend cancelling 2 - Require cancelling No data - blank 0 - Targeted

				1- General No data - blank
C 4	Restrictions on gatherings	Record the cut-off size for bans on gatherings	Ordinal scale + binary for geographic scope	0 - No restrictions 1 - Restrictions on very large gatherings (the limit is above 1000 people) 2 - Restrictions on gatherings between 101-1000 people 3 - Restrictions on gatherings between 11-100 people 4 - Restrictions on gatherings of 10 people or less No data - blank 0 - Targeted 1 - General No data - blank
C 5	Close public transport	Record closing of public transport	Ordinal scale + binary on geographic scope	0 - No measures 1 - Recommend closing (or significantly reduce volume/route/means of transport available) 2 - Require closing (or prohibit most citizens from using it) No data - blank 0 - Targeted 1 - General No data - blank
C 6	Stay at home requirements	Record orders to "shelter-in- place" and otherwise confine to home.	Ordinal scale + binary on geographic scope	0 - No measures 1 - recommend not leaving house 2 - require not leaving house with exceptions for daily exercise, grocery shopping, and 'essential' trips 3 - Require not leaving house with minimal exceptions (e.g. allowed to leave only once a week, or only one person can leave at a time, etc.) No data - blank 0 - Targeted 1 - General No data - blank
C 7	Restrictions on internal movement	Record restrictions on internal movement	Ordinal scale + binary on	0 - No measures 1 - Recommend not to travel between regions/cities

			geographic scope	2 – internal movement restrictions in place No data - blank 0 - Targeted 1- General No data - blank
C 8	International travel controls	Record restrictions on international travel	Ordinal scale	0 - No measures 1 - Screening 2 - Quarantine arrivals from highrisk regions 3 - Ban on arrivals from some regions 4 - Ban on all regions or total border closure No data - blank

Economic measures

ID	Name	Description		Coding instructions
E 1	Income support	Record if the government is covering the salaries or providing direct cash payments, universal basic income, or similar, of people who lose their jobs or cannot work. (Includes payments to firms if explicitly linked to payroll/ salaries)	Ordinal scale + binary scale for sectoral scope	0 - no income support 1 - government is replacing less than 50% of lost salary (or if a flat sum, it is less than 50% median salary) 2 - government is replacing 50% or more of lost salary (or if a flat sum, it is greater than 50% median salary) No data - blank 0 - formal sector workers only 1 - transfers to informal sector workers too No data - blank
E 2	Debt / contract relief for households	Record if govt. is freezing financial obligations (e.g. stopping loan repayments, preventing services like water from stopping, or banning evictions)		0 - No 1 - Narrow relief, specific to one kind of contract 2 - broad debt/contract relief No data - blank

E 3	Fiscal measures	What economic stimulus policies are adopted?	USD	Record monetary value USD of fiscal stimuli, including spending or tax cuts NOT included in E4, H4, or H5 (see below) -If none, enter 0 No data - blank Please use the exchange rate of the date you are coding, not the current date. Exchange rate info here.
E 4	Providing support to other countries	Announced offers of COVID-19 related aid spending to other countries	USD	Record monetary value announced if additional to previously announced spending -if none, enter 0 No data - blank Please use the exchange rate of the date you are coding, not the current date. Exchange rate info here.

Health measures

ID	Name	Description	Measurement	Coding instructions
H	Public info campaigns	Record presence of public info campaigns	Binary + binary on geographic scope	0 -No COVID-19 public information campaign 1 - public officials urging caution about COVID-19 2 - coordinated public information campaign (e.g. across traditional and social media) No data - blank 0 - Targeted 1- General No data - blank

H ₂	Testing policy	Who can get tested?	Ordinal scale	0 – No testing policy 1 – Only those who both (a) have symptoms AND (b) meet specific criteria (e.g. key workers, admitted to hospital, came into contact with a known case, returned from overseas) 2 – testing of anyone showing COVID-19 symptoms 3 – open public testing (e.g. "drive through" testing available to asymptomatic people) No data - blank N.B. we are looking for policies about testing for having an infection (PCR tests) - not for policies about testing for immunity (antibody tests).
H 3	Contact tracing	Are governments doing contact tracing?	Ordinal scale	0 - No contact tracing 1 - Limited contact tracing - not done for all cases 2 - Comprehensive contact tracing - done for all identified cases No data - blank
H 4	Emergency investment in health care	Short-term spending on, e.g., hospitals, masks, etc	USD	-Record monetary value in USD of new short-term spending on health -If none, enter 0 No data - blank Please use the exchange rate of the date you are coding, not the current date. Exchange rate info here.
H 5	Investment in vaccines	Announced public spending on vaccine development	USD	Record monetary value announced if additional to previously announced spending -If none, enter 0 No data - blank Please use the exchange rate of the date you are coding, not the current date. Exchange rate info here.

H 6	Facial Coverings	Record policies on the use of facial coverings outside the home	Ordinal scale + binary on geographic scale	0- No policy 1- Recommended 2- Required in some specified shared/public spaces outside the home with other people present, or some situations when social distancing not possible 3- Required in all shared/public spaces outside the home with other people present or all situations when social distancing not possible 4- Required outside the home at all times regardless of location or presence of other people No data – blank 0 - targeted 1- general No data – blank
H 7	Vaccination Policy	Record policies for vaccine delivery for different groups	Ordinal scale+ binary on cost scope	0 - No availability 1 - Availability for ONE of following: key workers/ clinically vulnerable groups / elderly groups 2 - Availability for TWO of following: key workers/ clinically vulnerable groups / elderly groups 3 - Availability for ALL of following: key workers/ clinically vulnerable groups / elderly groups 4 - Availability for all three plus partial additional availability (select broad groups/ages) 5 - Universal availability No data - blank 0 - At cost to individual (or funded by NGO, insurance, or partially government funded) 1- No or minimal cost to individual (government funded or subsidised) No data - blank
H 8	H8_Protecti on of elderly people	Record policies for protecting elderly people (as defined locally) in Long Term Care Facilities and/or the community	Ordinal scale + binary on geographic scope	0 - no measures 1 - Recommended isolation, hygiene, and visitor restriction measures in LTCFs and/or elderly people to stay at home 2 - Narrow restrictions for isolation, hygiene in LTCFs, some limitations on external visitors and/or restrictions protecting

and home setting	elderly people at home 3 - Extensive restrictions for isolation and hygiene in LTCFs, all non-essential external visitors prohibited, and/or all elderly people required to stay at home and not leave the home with minimal exceptions, and receive no external visitors No data-blank 0 - targeted 1- general No data - blank
------------------	--

Vaccine Policies

ID	Name	Description	Measureme nt	Coding
1	V1_Vaccine prioritisation (summary)	Reports the existence of a prioritised plan for vaccine rollout.	Ordinal scale	0 – no plan 1 – a prioritised plan is in place 2 – no prioritised plan; there is universal eligibility and availability
1	Vaccine prioritisation V1_Clinically vulnerable/chronic illness/significant underlying health condition (excluding elderly and disabled) V1_Healthcare workers/carers (excluding care home staff) V1_Residents in an elderly care home V1_Staff working in an elderly care home V1_Frontline retail workers V1_Military V1_Police/ first responders V1_Ethnic minorities V1_Educators V1_Other 'high contact' professions/groups (taxi drivers, security guards)	Record the ranked position for different groups within a countries prioritisation plan.	Rank order	Blank – category not selected for prioritisation 1, 2, 3, 4 – category has been selected for prioritisation; number represents the rank of prioritisation.

	V1_Pregnant people V1_Young people 5-16 yrs V1_People living with a vulnerable/shielding person or other priority group V1_Airport/Border/Airline Staff V1_Factory workers V1_Disabled People V1_Infants 0-4 yrs V1_Young people 5-16 yrs V1_General 16-19 yrs V1_General 25-29 yrs V1_General 35-39 yrs V1_General 35-39 yrs V1_General 45-49 yrs V1_General 45-49 yrs V1_General 55-59 yrs V1_General 60-64 yrs V1_General 65-69 yrs V1_General 70-74 yrs V1_General 80+ yrs V1_General 80+ yrs V1_At Risk 16-19 yrs V1_At Risk 20-24 yrs V1_At Risk 30-34 yrs V1_At Risk 35-39 yrs V1_At Risk 35-39 yrs V1_At Risk 40-44 yrs V1_At Risk 45-49 yrs V1_At Risk 55-59 yrs V1_At Risk 50-54 yrs V1_At Risk 50-54 yrs V1_At Risk 60-64 yrs V1_At Risk 60-64 yrs V1_At Risk 70-74 yrs V1_At Risk 80+ yrs V1_At Risk 80-74 yrs V1_At Risk 80+ yrs V1_At Risk 80-74 yrs V1_At Risk 80+ yrs V1_At Risk 80+ yrs V1_At Risk 80-9 yrs V1_At Risk 90-9 yrs V1_At Risk			
V 2	Vaccine eligibility/availability (summary)	Reports whether any categories of people are receiving vaccines.	Ordinal scale	Blank – no data 0 – no categories are receiving vaccines

				1
				1 – vaccines are available to some categories
V ₂	Vaccine eligibility/availability V2_Clinically vulnerable/chronic illness/significant underlying health condition (excluding elderly and disabled) V2_Healthcare workers/carers (excluding care home staff) V2_Residents in an elderly care home V2_Staff working in an elderly care home V2_Frontline retail workers V2_Military V2_Police/ first responders V2_Ethnic minorities V2_Educators V2_Other 'high contact' professions/groups (taxi drivers, security guards) V2_Pregnant people V2_Young people 5-16 yrs V2_People living with a vulnerable/shielding person or other priority group V2_Airport/Border/Airline Staff V2_Factory workers V2_Disabled People V2_Infants 0-4 yrs V2_General 16-19 yrs V2_General 16-19 yrs V2_General 35-39 yrs V2_General 45-49 yrs V2_General 45-49 yrs V2_General 65-69 yrs V2_General 60-64 yrs V2_General 70-74 yrs V2_General 70-74 yrs V2_General 70-74 yrs V2_General 80+ yrs V2_General 80+ yrs V2_At Risk 16-19 yrs V2_At Risk 25-29 yrs V2_At Risk 30-34 yrs V2_At Risk 30-34 yrs V2_At Risk 30-34 yrs V2_At Risk 40-44 yrs V2_At Risk 40-44 yrs V2_At Risk 40-44 yrs V2_At Risk 45-49 yrs	Record which categories of people – regardless of their position in a prioritised rollout plan – are currently receiving vaccines.	Ordinal (binary) scale	Blank – no data 0 – vaccines are not being made available to this category 1 – vaccines are being made available to this category
	V2_At Risk 50-54 yrs			

	V2_At Risk 55-59 yrs V2_At Risk 60-64 yrs V2_At Risk 65-69 yrs V2_At Risk 70-74 yrs V2_At Risk 75-79 yrs V2_At Risk 80+ yrs V2_Religious/Spiritual Leaders V2_Frontline/essential workers (when subcategories not specified) V2_Primary and secondary school students V2_Crowded/communal living conditions (dormitories for migrant workers, temporary accommodation) V2_Tertiary education students V2_ Government officials V2_ Refugees/migrants			
V 3	V3_Vaccine financial support (summary)	Reports the overall approach taken to vaccine funding – whether paid by the individual or the government.	Ordinal scale	0 – no data 1 – full cost to the individual for all categories identified in V2 2 – full cost to the individual for some categories identified in V2, some subsidy for other categories 3 – partial funding by the government for all of the categories identified in V2 4 – partial funding by the government for some categories identified in V2, full funding for other categories 5 – all categories fully funded by the government
V 3	Vaccine financial support V3_Clinically vulnerable/chronic illness/significant underlying health condition (excluding elderly and disabled) V3_Healthcare workers/carers (excluding care home staff) V3_Residents in an elderly care home	Record how vaccines are funded for each category of people identified in V2 as currently receiving vaccines.	Ordinal scale	0 – full cost borne by the individual (or through private health insurance) 1 – partially funded by government and individual pays nominal fee

V3 Staff working in an elderly care home V1 Frontiline retail workers V3 Military V3 Police/ first responders V3 Ethnic minorifies V3 Educations V3 Other high contact' porfessions/groups (fox) drivers, security guards) V3 Preparant people V3 Young people 5-16 yrs V3 People living with a vulnerable/shielding person or other priority group V3 Airport/Border/Airline Staff V3 Factory workers V3 Disabled People V3 Infants 0-4 yrs V3 General 35-39 yrs V3 General 35-39 yrs V3 General 35-39 yrs V3 General 45-49 yrs V3 General 45-49 yrs V3 General 45-49 yrs V3 General 55-59 yrs V3 General 55-59 yrs V3 General 55-59 yrs V3 General 70-74 yrs V3 Ai Risk 70-74 yrs V3 Air Risk 70-79 yrs			
care home V1. Frontline retail workers V3. Military V3. Police/ first responders V3. Ethnic minorities V3. Ethnic minorities V3. Context of the contact' professions/ groups (tax) drivers, security guards) V3. Pregnant people V3. Young people 5-16 yrs V3. People living with a vulnerable/shielding person or other priority group V3. Airport/Border/ Nirline Staff V3. Factory workers V3. Disabled People V3. Infants 0-4 yrs V3. General 16-19 yrs V3. General 16-19 yrs V3. General 20-24 yrs V3. General 30-34 yrs V3. General 30-34 yrs V3. General 30-34 yrs V3. General 40-44 yrs V3. General 44-49 yrs V3. General 45-59 yrs V3. General 55-59 yrs V3. General 55-59 yrs V3. General 55-59 yrs V3. General 65-69 yrs V3. General 57-79 yrs V3. General 58-59 yrs V3. At Risk 28-29 yrs V3. At Risk 58-59	V3 Staff working in an elderly		2 fully covered by
V. J. Frontline retail workers V.3. Military V.3. Police/ first responders V.3. Ethnic minorities V.3. Ethnic minorities V.3. Ethnic minorities V.3. Educators V.3. Other high contact' porfessions/groups (faxi drivers, security guards) V.3. Pregnant people V.3. Young people 5-16 yrs V.3. People living with a vulnerable/shielding person or other priority group V.3. Aliport/Border/Airline Staff V.3. Factory workers V.3. Disabled People V.3. Indans 0-4 yrs V.3. General 16-19 yrs V.3. General 16-19 yrs V.3. General 20-24 yrs V.3. General 20-24 yrs V.3. General 30-34 yrs V.3. General 30-34 yrs V.3. General 30-34 yrs V.3. General 40-44 yrs V.3. General 40-44 yrs V.3. General 40-44 yrs V.3. General 50-59 yrs V.3. General 50-59 yrs V.3. General 70-74 yrs V.3. General 70-74 yrs V.3. General 70-74 yrs V.3. General 80-4 yrs V.3. General 80-4 yrs V.3. At Risk 20-24 yrs V.3. At Risk 20-34 yrs V.3. At Risk 20-34 yrs V.3. At Risk 30-39 yrs V.3.			
V3. Military V3. Police/ first responders V3. Ethnic minorities V3. Ethnic minorities V3. Checartor V3. Other 'high contact' professions/ groups (toxi drivers, security guards) V3. Pregnant people V3. Young people 5-16 yrs V3. People living with a vulnerable/shielding person or other priority group V3. Airport/Border/Airline Staff V3. Factory workers V3. Disabled People V3. Infants 0-4 yrs V3. General 5-16 yrs V3. General 5-16 yrs V3. General 5-29 yrs V3. General 5-39 yrs V3. General 5-59 yrs V3. At Risk 16-19 yrs V3. At Risk 20-24 yrs V3. At Risk 20-24 yrs V3. At Risk 30-34 yrs V3. At Risk 50-59 yrs V3. At Risk 50-54 yrs V3. At Risk 50-59 yrs V3. A			•
V3_Police/ first responders V3_Ethic minorities V3_Ethic minorities V3_Ethic minorities V3_Policy high contact* professions/groups (taxi drivers, security guards) V3_Pregnant people V3_Young people 5-16 yrs V3_People living with a vulnerable/shielding person or other priority group V3_Airport/Border/Airline Staff V3_Factory workers V3_Disabled People V3_Infants 0-4 yrs V3_General 5-16 yrs V3_General 18-19 yrs V3_General 18-19 yrs V3_General 25-29 yrs V3_General 25-29 yrs V3_General 30-34 yrs V3_General 40-44 yrs V3_General 40-44 yrs V3_General 40-44 yrs V3_General 40-44 yrs V3_General 5-59 yrs V3_General 5-59 yrs V3_General 60-64 yrs V3_General 60-64 yrs V3_General 60-69 yrs V3_General 80-yrs V3_General 80-yrs V3_A Risk 30-34 yrs V3_A Risk 40-64 yrs V3			funding, FREE
V3. Ethnic minorities V3. Jother 'high contact' V3. Other 'high contact' professions/groups (taxi drivers, securify guards) V3. Pregnant people V3. Young people 5-16 yrs V3. People living with a vulnerable/shieding person or other priority group V3. Airport/Border/Aritine Staff V3. Facctory workers V3. Disabled People V3. Infants 0-4 yrs V3. Sobibled People V3. Infants 0-4 yrs V3. General 16-19 yrs V3. General 16-19 yrs V3. General 25-29 yrs V3. General 35-39 yrs V3. General 35-39 yrs V3. General 45-49 yrs V3. General 45-49 yrs V3. General 45-69 yrs V3. General 55-59 yrs V3. General 65-69 yrs V3. General 65-69 yrs V3. General 70-74 yrs V3. General 80-44 yrs V3. General 80-44 yrs V3. General 86-89 yrs V3. Art Risk 16-69 yrs V3. Art Risk 50-59 yrs V3. Art Risk 50-69 yrs V3. Art R			_
V3. Educators V3. Other 'high contact' professions/groups (taxi drivers, security guards) V3. Pregnant people V3. Young people iving with a vulnerable/shielding person or other priority group V3. Airport/Border/Airline Staff V3. Factory workers V3. Disabled People V3. Infrants O-4 ryts V3. General 16-19 yrs V3. General 16-19 yrs V3. General 26-24 yrs V3. General 26-24 yrs V3. General 36-34 yrs V3. General 36-39 yrs V3. General 46-49 yrs V3. General 45-49 yrs V3. General 55-59 yrs V3. General 55-69 yrs V3. General 66-64 yrs V3. General 77-79 yrs V3. General 78-79 yrs	V3_Police/ first responders		
V3. Other 'high contact' professions/groups (taxi drivers, security guards) V3. Pregnant people V3. Young people 5-16 yrs V3. People living with a vulnerable/shielding person or other priority group V3. Airport/Border/Ariline Staff V3. Facctory workers V3. Disabled People V3. Infants 0-4 yrs V3. Young people 5-16 yrs V3. General 16-19 yrs V3. General 16-19 yrs V3. General 25-29 yrs V3. General 25-29 yrs V3. General 35-39 yrs V3. General 35-39 yrs V3. General 35-39 yrs V3. General 35-39 yrs V3. General 45-49 yrs V3. General 45-49 yrs V3. General 55-59 yrs V3. General 55-59 yrs V3. General 55-59 yrs V3. General 55-69 yrs V3. General 55-79 yrs V3. General 55-89 yrs V3. General 56-89 yrs V3. Ar Risk 50-54 yrs V3. Ar Risk 50-54 yrs V3. Ar Risk 50-54 yrs V3. Ar Risk 55-59 yrs V3. Ar Risk 50-54 yrs V3. Ar Risk 50-59 yrs V3. Ar Risk 50-64 yrs V3. Ar Risk	V3_Ethnic minorities		
V3. Other 'high contact' professions/groups (taxi drivers, security guards) V3. Pregnant people V3. Young people 5-16 yrs V3. People living with a vulnerable/shielding person or other priority group V3. Airport/Border/Ariline Staff V3. Facctory workers V3. Disabled People V3. Infants 0-4 yrs V3. Young people 5-16 yrs V3. General 16-19 yrs V3. General 16-19 yrs V3. General 25-29 yrs V3. General 25-29 yrs V3. General 35-39 yrs V3. General 35-39 yrs V3. General 35-39 yrs V3. General 35-39 yrs V3. General 45-49 yrs V3. General 45-49 yrs V3. General 55-59 yrs V3. General 55-59 yrs V3. General 55-59 yrs V3. General 55-69 yrs V3. General 55-79 yrs V3. General 55-89 yrs V3. General 56-89 yrs V3. Ar Risk 50-54 yrs V3. Ar Risk 50-54 yrs V3. Ar Risk 50-54 yrs V3. Ar Risk 55-59 yrs V3. Ar Risk 50-54 yrs V3. Ar Risk 50-59 yrs V3. Ar Risk 50-64 yrs V3. Ar Risk	V3 Educators		
professions/groups (taxi drivers, security guards) V3. Pregnant people V3. Young people 5-16 yrs V3. People living with a vuinerable/shielding person or other priority group V3. Airport/Border/Airline Staff V3. Factory workers V3. Disabled People V3. Infants 0-4 yrs V3. Young people 5-16 yrs V3. Young people 5-16 yrs V3. General 16-19 yrs V3. General 16-19 yrs V3. General 25-29 yrs V3. General 35-39 yrs V3. General 35-39 yrs V3. General 44 yrs V3. General 45-49 yrs V3. General 45-49 yrs V3. General 55-59 yrs V3. General 50-44 yrs V3. General 55-59 yrs V3. General 55			
drivers, security guards) V3_Pregnant people V3_Young people 5-16 yrs V3_People living with a vulnerable/shielding person or other priority group V3_Airport/Border/Airline Staff V3_Factory workers V3_Disabled People V3_Infants 0-4 yrs V3_Sobeled People V3_Infants 0-4 yrs V3_General 16-19 yrs V3_General 16-19 yrs V3_General 16-19 yrs V3_General 20-24 yrs V3_General 20-24 yrs V3_General 30-34 yrs V3_General 30-34 yrs V3_General 40-44 yrs V3_General 40-44 yrs V3_General 40-44 yrs V3_General 45-59 yrs V3_General 50-58 yrs V3_General 50-58 yrs V3_General 65-69 yrs V3_General 67-79 yrs V3_General 70-74 yrs V3_General 80-14 yrs V3_General 80-14 yrs V3_General 80-15 yrs V3_General 80-15 yrs V3_General 80-15 yrs V3_A Risk 16-19 yrs V3_A1 Risk 16-19 yrs V3_A1 Risk 25-29 yrs V3_A1 Risk 30-34 yrs V3_A1 Risk 30-34 yrs V3_A1 Risk 30-54 yrs V3_A1 Risk 30-54 yrs V3_A1 Risk 30-54 yrs V3_A1 Risk 80-54 yrs V3_A1 Risk 80-64 yrs V3_A1 Risk 80-94 yrs V3_A2 Risk 80-94 yrs V3_A3 Risk 80-94 yrs V3_A4 Risk 80-94 yrs V3_A4 Risk 80-94 yrs V3_A4 Risk 80-94 yrs V3_A4 Risk 80-94 yrs V3_A5 Risk			
V3_Pregnant people V3_Young people 5-16 yrs V3_People living with a vulnerable/shielding person or other priority group V3_Airport/Border/Airline Staff V3_Eactory workers V3_Disabled People V3_Intants 0-4 yrs V3_Young people 5-16 yrs V3_General 16-19 yrs V3_General 26-24 yrs V3_General 25-29 yrs V3_General 25-29 yrs V3_General 35-39 yrs V3_General 40-44 yrs V3_General 40-44 yrs V3_General 40-44 yrs V3_General 40-44 yrs V3_General 50-54 yrs V3_General 50-54 yrs V3_General 55-59 yrs V3_General 60-64 yrs V3_General 65-69 yrs V3_General 65-79 yrs V3_General 70-74 yrs V3_General 70-74 yrs V3_General 70-74 yrs V3_General 81-81 yrs V3_General 81-81 yrs V3_General 81-81 yrs V3_General 81-81 yrs V3_A1 Risk 25-29 yrs V3_A1 Risk 25-29 yrs V3_A1 Risk 45-49 yrs V3_A1 Risk 45-49 yrs V3_A1 Risk 45-89 yrs V3_A1 Risk 60-64 yrs V3_A1 Risk 60-64 yrs V3_A1 Risk 55-59 yrs V3_A1 Risk 55-59 yrs V3_A1 Risk 55-59 yrs V3_A1 Risk 80-94 yrs V3_A1 Risk 80-94 yrs V3_A1 Risk 80-84 yrs V3_A1 Risk 80-94 yrs V3_A1 Risk 90-94 yrs V3_A2 Risk 90-94 yrs V3_A3 Risk 90-94 yrs V3_A4			
V3_People living with a vulnerable/shiedling person or other priority group V3_Airport/Border/Airline Staff V3_Factory workers V3_Disobled People V3_Infants 0-4 yrs V3_Young people 5-16 yrs V3_General 16-19 yrs V3_General 16-19 yrs V3_General 10-24 yrs V3_General 10-24 yrs V3_General 10-34 yrs V3_General 30-34 yrs V3_General 30-34 yrs V3_General 35-39 yrs V3_General 45-49 yrs V3_General 45-49 yrs V3_General 55-59 yrs V3_General 55-59 yrs V3_General 56-67 yrs V3_General 57-79 yrs V3_General 57-79 yrs V3_General 58-89 yrs V3_General 58-89 yrs V3_General 58-89 yrs V3_General 59-79 yrs V3_AT Risk 16-19 yrs V3_AT Risk 50-34 yrs V3_AT Risk 50-54 yrs V3_AT Risk 50-59 yrs V3_AT Risk 50-54 yrs V3_AT Risk 50-54 yrs V3_AT Risk 50-59 yrs V3_AT Risk 50-54 yrs V3_AT Ri			
V3. People living with a vulneroble/shielding person or other priority group V3_Airport/Border/Airline Staff V3_Factory workers V3_Disabled People V3. Infants 0-4 yrs V3_Young people 5-16 yrs V3_Ceneral 16-19 yrs V3_General 25-29 yrs V3_General 25-29 yrs V3_General 35-39 yrs V3_General 35-39 yrs V3_General 35-39 yrs V3_General 40-44 yrs V3_General 45-49 yrs V3_General 50-54 yrs V3_General 50-54 yrs V3_General 50-59 yrs V3_General 50-59 yrs V3_General 50-59 yrs V3_General 50-64 yrs V3_General 50-64 yrs V3_General 50-64 yrs V3_General 57-79 yrs V3_General 57-79 yrs V3_General 57-79 yrs V3_General 57-79 yrs V3_General 50-64 yrs V3_General 57-79 yrs V3_General 50-69 yrs V3_General 50-69 yrs V3_General 50-69 yrs V3_Af Risk 16-19 yrs V3_Af Risk 16-19 yrs V3_Af Risk 16-19 yrs V3_Af Risk 30-34 yrs V3_Af Risk 45-39 yrs V3_Af Risk 45-39 yrs V3_Af Risk 45-59 yrs V3_Af Risk 45-69 yrs V3_Af Risk 45-69 yrs V3_Af Risk 45-69 yrs V3_Af Risk 55-59 yrs V3_Af Risk 55-59 yrs V3_Af Risk 55-59 yrs V3_Af Risk 55-59 yrs V3_Af Risk 55-79 yrs V3_Af Risk 55-59 yrs V3_Af Risk 55-79 yrs V3_Af Risk 55-79 yrs V3_Af Risk 55-59 yrs V3_Af Risk 55-59 yrs V3_Af Risk 55-79 yrs V3_Af Risk 55-59 yrs V3_Af Risk 55-59 yrs V3_Af Risk 55-69 yrs V3_Af			
wulnerable/shielding person or other priority group V3_Airporf/Border/Airline Staff V3_Factory workers V3_Disabled People V3_Infants 0-4 yrs V3_Young people 5-16 yrs V3_General 16-19 yrs V3_General 20-24 yrs V3_General 20-24 yrs V3_General 30-34 yrs V3_General 30-34 yrs V3_General 30-34 yrs V3_General 30-34 yrs V3_General 45-49 yrs V3_General 45-49 yrs V3_General 45-59 yrs V3_General 45-59 yrs V3_General 55-59 yrs V3_General 55-59 yrs V3_General 65-69 yrs V3_General 65-69 yrs V3_General 65-69 yrs V3_General 70-74 yrs V3_General 70-74 yrs V3_A fisk 16-19 yrs V3_A fisk 20-24 yrs V3_A fisk 20-24 yrs V3_A1 Risk 20-24 yrs V3_A1 Risk 20-24 yrs V3_A1 Risk 30-34 yrs V3_A1 Risk 30-34 yrs V3_A1 Risk 30-34 yrs V3_A1 Risk 30-34 yrs V3_A1 Risk 45-49 yrs V3_A1 Risk 45-49 yrs V3_A1 Risk 55-59 yrs V3_A1 Risk 55-79 yrs V3_A1 Risk 70-74 yrs V3_A1 Risk 70-			
other priority group V3 Airport/Border/Airline Staff V3 Factory workers V3 Disabled People V3 Infants 0-4 yrs V3 Young people 5-16 yrs V3 General 20-24 yrs V3 General 25-29 yrs V3 General 35-39 yrs V3 General 35-39 yrs V3 General 35-39 yrs V3 General 45-49 yrs V3 General 45-49 yrs V3 General 55-59 yrs V3 General 55-59 yrs V3 General 55-59 yrs V3 General 55-69 yrs V3 General 60-64 yrs V3 General 60-64 yrs V3 General 70-74 yrs V3 General 75-79 yrs V3 General 75-79 yrs V3 General 81-81 yrs V3 Air Risk 16-19 yrs V3 Air Risk 35-39 yrs V3 Air Risk 45-69 yrs V3 Air Risk 55-59 yrs V3 Air Risk 55-69 yrs V3 Air Risk 55			
V3_Airport/Border/Airline Staff V3_Factory workers V3_Disabled People V3_Infants 0-4 yrs V3_General 16-19 yrs V3_General 16-19 yrs V3_General 28-29 yrs V3_General 30-34 yrs V3_General 30-34 yrs V3_General 30-34 yrs V3_General 30-34 yrs V3_General 40-44 yrs V3_General 40-44 yrs V3_General 45-49 yrs V3_General 45-49 yrs V3_General 55-59 yrs V3_General 55-59 yrs V3_General 66-69 yrs V3_General 67-67 yrs V3_General 75-79 yrs V3_General 75-79 yrs V3_AGeneral 75-79 yrs V3_AT Risk 16-19 yrs V3_A1 Risk 25-29 yrs V3_A1 Risk 30-34 yrs V3_A1 Risk 30-34 yrs V3_A1 Risk 30-34 yrs V3_A1 Risk 55-59 yrs V3_A1 Risk 50-54 yrs V3_A1 Risk 55-59 yrs V3_	vulnerable/shielding person or		
V3_Airport/Border/Airline Staff V3_Factory workers V3_Disabled People V3_Infants 0-4 yrs V3_General 16-19 yrs V3_General 16-19 yrs V3_General 28-29 yrs V3_General 30-34 yrs V3_General 30-34 yrs V3_General 30-34 yrs V3_General 30-34 yrs V3_General 40-44 yrs V3_General 40-44 yrs V3_General 45-49 yrs V3_General 45-49 yrs V3_General 55-59 yrs V3_General 55-59 yrs V3_General 66-69 yrs V3_General 67-67 yrs V3_General 75-79 yrs V3_General 75-79 yrs V3_AGeneral 75-79 yrs V3_AT Risk 16-19 yrs V3_A1 Risk 25-29 yrs V3_A1 Risk 30-34 yrs V3_A1 Risk 30-34 yrs V3_A1 Risk 30-34 yrs V3_A1 Risk 55-59 yrs V3_A1 Risk 50-54 yrs V3_A1 Risk 55-59 yrs V3_	other priority group		
V3_Foctory workers V3_Disabled People V3_Infants 0-4 yrs V3_Young people 5-16 yrs V3_General 16-19 yrs V3_General 20-24 yrs V3_General 25-29 yrs V3_General 35-39 yrs V3_General 35-39 yrs V3_General 45-49 yrs V3_General 45-49 yrs V3_General 45-49 yrs V3_General 50-54 yrs V3_General 50-54 yrs V3_General 60-64 yrs V3_General 60-64 yrs V3_General 60-64 yrs V3_General 60-74 yrs V3_General 75-79 yrs V3_General 80-yrs V3_General 80-yrs V3_Af Risk 16-19 yrs V3_Af Risk 20-24 yrs V3_Af Risk 30-34 yrs V3_Af Risk 30-34 yrs V3_Af Risk 40-44 yrs V3_Af Risk 45-49 yrs V3_Af Risk 55-59 yrs V3_Af Risk 55-59 yrs V3_Af Risk 66-64 yrs V3_Af Risk 65-69 yrs V3_Af Risk 65-69 yrs V3_Af Risk 70-74 yrs V3_Af Risk 80-yrs V3_Ar Risk 9-yrs V3_Af Risk 80-yrs V3_Ar Risk 9-yrs V3_Af Ris			
V3_Infants 0-4 yrs V3_Infants 0-4 yrs V3_General 16-19 yrs V3_General 16-19 yrs V3_General 25-29 yrs V3_General 30-34 yrs V3_General 30-34 yrs V3_General 30-39 yrs V3_General 45-49 yrs V3_General 45-49 yrs V3_General 45-59 yrs V3_General 55-59 yrs V3_General 65-64 yrs V3_General 65-67 yrs V3_General 65-69 yrs V3_General 70-74 yrs V3_General 70-74 yrs V3_General 70-79 yrs V3_General 80- yrs V3_A General 80- yrs V3_A Risk 16-19 yrs V3_A 1 Risk 25-29 yrs V3_A 1 Risk 30-34 yrs V3_A 1 Risk 30-34 yrs V3_A 1 Risk 40-44 yrs V3_A 1 Risk 50-54 yrs V3_A 1 Risk 50-54 yrs V3_A 1 Risk 50-64 yrs V3_A 1 Risk 50-64 yrs V3_A 1 Risk 50-69 yrs V3_A 1 Risk 50-69 yrs V3_A 1 Risk 67-79 yrs V3_A 1 Risk 67-79 yrs V3_A 1 Risk 67-79 yrs V3_A 1 Risk 65-69 yrs V3_A 1			
V3_Intants 0-4 yrs V3_Young people 5-16 yrs V3_General 16-19 yrs V3_General 20-24 yrs V3_General 20-29 yrs V3_General 30-34 yrs V3_General 35-39 yrs V3_General 45-49 yrs V3_General 45-49 yrs V3_General 55-59 yrs V3_General 50-54 yrs V3_General 60-64 yrs V3_General 60-64 yrs V3_General 60-64 yrs V3_General 75-79 yrs V3_General 75-79 yrs V3_General 75-79 yrs V3_A1 Risk 16-19 yrs V3_A1 Risk 20-22 yrs V3_A1 Risk 20-22 yrs V3_A1 Risk 30-34 yrs V3_A1 Risk 40-44 yrs V3_A1 Risk 40-44 yrs V3_A1 Risk 55-59 yrs V3_A1 Risk 50-69 yrs V3_A1 Risk 60-64 yrs V3_A1 Risk 60-69 yrs V3_A1 Risk 60-64 yrs V3_A1 Risk 60-64 yrs V3_A1 Risk 60-64 yrs V3_A1 Risk 60-64 yrs V3_A1 Risk 80- yrs V3_A1 Risk 80- yrs V3_A1 Risk 80- yrs V3_A1 Risk 80- yrs V3_Religious/Spiritual Leaders V3_Frontline/essential workers (when subcategories not specified) V3_Primary and secondary school students V3_Crowded/communal living conditions (dormitories for migrant workers, temporary accommodation)			
V3. Young people 5-16 yrs V3. General 16-19 yrs V3. General 25-29 yrs V3. General 30-34 yrs V3. General 30-34 yrs V3. General 30-34 yrs V3. General 40-44 yrs V3. General 40-44 yrs V3. General 50-54 yrs V3. General 55-59 yrs V3. General 55-59 yrs V3. General 65-69 yrs V3. General 65-69 yrs V3. General 67-74 yrs V3. General 70-74 yrs V3. General 70-74 yrs V3. General 80+ yrs V3. At Risk 16-19 yrs V3. At Risk 20-24 yrs V3. At Risk 35-39 yrs V3. At Risk 35-39 yrs V3. At Risk 35-39 yrs V3. At Risk 36-64 yrs V3. At Risk 50-54 yrs V3. At Risk 50-54 yrs V3. At Risk 50-54 yrs V3. At Risk 50-57 yrs V3. At Risk 60-64 yrs V3. At Risk 60-64 yrs V3. At Risk 75-79 yrs V3. At Risk 75-79 yrs V3. At Risk 75-79 yrs V3. At Risk 80-yrs V3. Primary and secondary school students V3. Primary and secondary school students V3. Primary and secondary school students V3. Primary and secondary accommodation)			
V3. General 16-19 yrs V3. General 20-24 yrs V3. General 30-34 yrs V3. General 35-39 yrs V3. General 35-39 yrs V3. General 45-49 yrs V3. General 45-49 yrs V3. General 50-54 yrs V3. General 50-55 yrs V3. General 50-54 yrs V3. General 60-64 yrs V3. General 60-64 yrs V3. General 60-64 yrs V3. General 75-79 yrs V3. General 75-79 yrs V3. General 75-79 yrs V3. An Risk 16-19 yrs V3. At Risk 20-24 yrs V3. At Risk 20-24 yrs V3. At Risk 30-34 yrs V3. At Risk 30-34 yrs V3. At Risk 30-34 yrs V3. At Risk 45-49 yrs V3. At Risk 45-49 yrs V3. At Risk 45-59 yrs V3. At Risk 50-54 yrs V3. At Risk 50-54 yrs V3. At Risk 55-69 yrs V3. At Risk 75-79 yrs			
V3. General 25-29 yrs V3. General 35-39 yrs V3. General 35-39 yrs V3. General 40-44 yrs V3. General 40-44 yrs V3. General 40-44 yrs V3. General 50-54 yrs V3. General 50-54 yrs V3. General 50-54 yrs V3. General 60-64 yrs V3. General 65-69 yrs V3. General 65-69 yrs V3. General 75-79 yrs V3. General 75-79 yrs V3. An Risk 16-19 yrs V3. At Risk 10-24 yrs V3. At Risk 20-24 yrs V3. At Risk 30-34 yrs V3. At Risk 35-39 yrs V3. At Risk 35-39 yrs V3. At Risk 35-39 yrs V3. At Risk 30-54 yrs V3. At Risk 55-59 yrs V3. At Risk 55-59 yrs V3. At Risk 50-54 yrs V3. At Risk 50-54 yrs V3. At Risk 50-54 yrs V3. At Risk 50-59 yrs V3. At Risk 50-59 yrs V3. At Risk 75-79 yrs V3. At Risk 90-yrs V3. Primary and secondary school students V3. Primary and secondary school students V3. Crowded/communal living conditions (dormitories for migrant workers, temporary accommodation)			
V3_General 25-29 yrs V3_General 30-34 yrs V3_General 30-34 yrs V3_General 40-44 yrs V3_General 45-49 yrs V3_General 55-59 yrs V3_General 55-59 yrs V3_General 60-64 yrs V3_General 60-64 yrs V3_General 60-64 yrs V3_General 75-79 yrs V3_General 75-79 yrs V3_General 75-79 yrs V3_Aeneral 80+ yrs V3_At Risk 16-19 yrs V3_At Risk 20-24 yrs V3_At Risk 20-24 yrs V3_At Risk 30-34 yrs V3_At Risk 30-34 yrs V3_At Risk 30-34 yrs V3_At Risk 45-49 yrs V3_At Risk 45-49 yrs V3_At Risk 55-59 yrs V3_At Risk 60-64 yrs V3_At Risk 60-64 yrs V3_At Risk 56-69 yrs V3_At Risk 55-79 yrs V3_At Risk 55-79 yrs V3_At Risk 55-79 yrs V3_At Risk 55-79 yrs V3_At Risk 50-74 yrs V3_At Risk 80-yrs V3_At Risk 90-yrs V3_At Risk			
V3. General 30-34 yrs V3. General 40-44 yrs V3. General 45-49 yrs V3. General 55-59 yrs V3. General 55-59 yrs V3. General 65-59 yrs V3. General 65-64 yrs V3. General 65-67 yrs V3. General 65-67 yrs V3. General 75-79 yrs V3. General 75-79 yrs V3. General 75-79 yrs V3. General 80+ yrs V3. Af Risk 16-19 yrs V3. Af Risk 25-29 yrs V3. Af Risk 25-29 yrs V3. Af Risk 35-39 yrs V3. Af Risk 45-49 yrs V3. Af Risk 40-44 yrs V3. Af Risk 55-59 yrs V3. Af Risk 65-69 yrs V3. Af Risk 60-64 yrs V3. Af Risk 60-64 yrs V3. Af Risk 75-79 yrs V3. Af Risk 65-69 yrs V3. Af Risk 60-64 yrs V3. Af Risk 65-69 yrs V3. Af Risk 60-64 yrs V3. Af Risk 65-69 yrs V3			
V3_General 35-39 yrs V3_General 40-44 yrs V3_General 54-54 yrs V3_General 55-54 yrs V3_General 55-59 yrs V3_General 65-69 yrs V3_General 65-69 yrs V3_General 70-74 yrs V3_General 80+ yrs V3_General 80+ yrs V3_A1 Risk 16-19 yrs V3_A1 Risk 16-19 yrs V3_A1 Risk 25-29 yrs V3_A1 Risk 30-34 yrs V3_A1 Risk 30-34 yrs V3_A1 Risk 40-44 yrs V3_A1 Risk 45-49 yrs V3_A1 Risk 55-59 yrs V3_A1 Risk 55-59 yrs V3_A1 Risk 60-64 yrs V3_A1 Risk 60-64 yrs V3_A1 Risk 75-79 yrs V3_A1 Risk 75-79 yrs V3_A1 Risk 75-79 yrs V3_A1 Risk 80+ yrs V3_A1 Risk 80- yrs V3_A1 Risk 80- yrs V3_A1 Risk 80- yrs V3_A1 Risk 75-79 yrs V3_A1 Risk 80- yrs V3_A1 Risk 80- yrs V3_A1 Risk 90- yrs V3_A1			
V3_General 40-44 yrs V3_General 45-49 yrs V3_General 55-59 yrs V3_General 65-69 yrs V3_General 65-69 yrs V3_General 65-69 yrs V3_General 70-74 yrs V3_General 70-74 yrs V3_General 70-74 yrs V3_General 80+ yrs V3_At Risk 16-19 yrs V3_At Risk 16-19 yrs V3_At Risk 20-24 yrs V3_At Risk 25-29 yrs V3_At Risk 35-39 yrs V3_At Risk 35-39 yrs V3_At Risk 40-44 yrs V3_At Risk 40-44 yrs V3_At Risk 55-59 yrs V3_At Risk 55-59 yrs V3_At Risk 65-64 yrs V3_At Risk 65-69 yrs V3_At Risk 70-74 yrs V3_At Risk 70-74 yrs V3_At Risk 70-79 yrs V3_At Risk 70-79 yrs V3_At Risk 70-79 yrs V3_At Risk 50-59 yrs V3_At Risk 50-59 yrs V3_At Risk 70-70 yrs V3_At Risk	V3_General 30-34 yrs		
V3_General 45-49 yrs V3_General 50-54 yrs V3_General 50-59 yrs V3_General 60-64 yrs V3_General 65-69 yrs V3_General 70-74 yrs V3_General 75-79 yrs V3_General 80+ yrs V3_At Risk 16-19 yrs V3_At Risk 16-19 yrs V3_At Risk 25-29 yrs V3_At Risk 30-34 yrs V3_At Risk 30-34 yrs V3_At Risk 35-39 yrs V3_At Risk 45-49 yrs V3_At Risk 50-54 yrs V3_At Risk 50-54 yrs V3_At Risk 60-64 yrs V3_At Risk 65-69 yrs V3_At Risk 70-74 yrs V3_At Risk 70-74 yrs V3_At Risk 70-75 yrs V3_At Risk 70-79 yrs V3_At Risk 80+ yrs V3_At Risk 80+ yrs V3_At Risk 80+ yrs V3_Religious/Spiritual Leaders V3_Frontline/essential workers (when subcategories not specified) V3_Primary and secondary school students V3_Crowded/communal living conditions (dormitories for migrant workers, temporary accommodation)	V3_General 35-39 yrs		
V3_General 45-49 yrs V3_General 50-54 yrs V3_General 50-59 yrs V3_General 60-64 yrs V3_General 65-69 yrs V3_General 70-74 yrs V3_General 75-79 yrs V3_General 80+ yrs V3_At Risk 16-19 yrs V3_At Risk 16-19 yrs V3_At Risk 25-29 yrs V3_At Risk 30-34 yrs V3_At Risk 30-34 yrs V3_At Risk 35-39 yrs V3_At Risk 45-49 yrs V3_At Risk 50-54 yrs V3_At Risk 50-54 yrs V3_At Risk 60-64 yrs V3_At Risk 65-69 yrs V3_At Risk 70-74 yrs V3_At Risk 70-74 yrs V3_At Risk 70-75 yrs V3_At Risk 70-79 yrs V3_At Risk 80+ yrs V3_At Risk 80+ yrs V3_At Risk 80+ yrs V3_Religious/Spiritual Leaders V3_Frontline/essential workers (when subcategories not specified) V3_Primary and secondary school students V3_Crowded/communal living conditions (dormitories for migrant workers, temporary accommodation)			
V3_General 50-54 yrs V3_General 55-59 yrs V3_General 65-69 yrs V3_General 65-69 yrs V3_General 70-74 yrs V3_General 75-79 yrs V3_General 80+ yrs V3_Af Risk 16-19 yrs V3_At Risk 20-24 yrs V3_At Risk 20-24 yrs V3_At Risk 20-34 yrs V3_At Risk 30-34 yrs V3_At Risk 35-39 yrs V3_At Risk 40-44 yrs V3_At Risk 45-49 yrs V3_At Risk 50-54 yrs V3_At Risk 55-59 yrs V3_At Risk 55-59 yrs V3_At Risk 65-69 yrs V3_At Risk 65-69 yrs V3_At Risk 70-74 yrs V3_At Risk 70-74 yrs V3_At Risk 80+ yrs V3_At Risk 80+ yrs V3_Religious/Spirifual Leaders V3_Frontline/essential workers (when subcategories not specified) V3_Primary and secondary school students V3_Crowded/communal living conditions (dormitories for migrant workers, temporary accommodation)			
V3_General 55-59 yrs V3_General 60-64 yrs V3_General 65-69 yrs V3_General 70-74 yrs V3_General 770-74 yrs V3_General 75-79 yrs V3_General 80+ yrs V3_A1 Risk 16-19 yrs V3_A1 Risk 20-24 yrs V3_A1 Risk 25-29 yrs V3_A1 Risk 30-34 yrs V3_A1 Risk 33-39 yrs V3_A1 Risk 40-44 yrs V3_A1 Risk 45-49 yrs V3_A1 Risk 50-54 yrs V3_A1 Risk 50-59 yrs V3_A1 Risk 60-64 yrs V3_A1 Risk 60-64 yrs V3_A1 Risk 65-69 yrs V3_A1 Risk 75-79 yrs V3_A1 Risk 75-79 yrs V3_A1 Risk 80+ yrs V3_A1 Risk 80+ yrs V3_Religious/Spiritual Leaders V3_Frontline/essential workers (when subcategories not specified) V3_Primary and secondary school students V3_Crowded/communal living conditions (dormitories for migrant workers, temporary accommodation)			
V3_General 60-64 yrs V3_General 65-69 yrs V3_General 75-79 yrs V3_General 80+ yrs V3_Af Risk 16-19 yrs V3_Af Risk 20-24 yrs V3_Af Risk 20-29 yrs V3_Af Risk 30-34 yrs V3_Af Risk 35-39 yrs V3_Af Risk 40-44 yrs V3_Af Risk 45-49 yrs V3_Af Risk 55-59 yrs V3_Af Risk 55-59 yrs V3_Af Risk 60-64 yrs V3_Af Risk 60-64 yrs V3_Af Risk 75-79 yrs V3_Af Risk 75-79 yrs V3_Af Risk 80+ yrs V3_Af Risk 80+ yrs V3_Af Risk 60-69 yrs V3_Af Risk 60-69 yrs V3_Af Risk 75-79 yrs V3_Af Risk 60-64 yrs V3_Frontline/essential workers (when subcategories not specified) V3_Primary and secondary school students V3_Crowded/communal living conditions (dormitories for migrant workers, temporary accommodation)			
V3_General 65-69 yrs V3_General 70-74 yrs V3_General 70-79 yrs V3_General 80+ yrs V3_At Risk 16-19 yrs V3_At Risk 20-24 yrs V3_At Risk 25-29 yrs V3_At Risk 30-34 yrs V3_At Risk 30-34 yrs V3_At Risk 35-39 yrs V3_At Risk 45-49 yrs V3_At Risk 50-54 yrs V3_At Risk 50-54 yrs V3_At Risk 50-54 yrs V3_At Risk 60-64 yrs V3_At Risk 65-69 yrs V3_At Risk 65-69 yrs V3_At Risk 70-74 yrs V3_At Risk 70-74 yrs V3_At Risk 70-74 yrs V3_At Risk 70-70 yrs V3_At Risk 80- yrs V3_Religious/Spiritual Leaders V3_Frontline/essential workers (when subcategories not specified) V3_Primary and secondary school students V3_Crowded/communal living conditions (dormitories for migrant workers, temporary accommodation)			
V3_General 70-74 yrs V3_General 75-79 yrs V3_General 80+ yrs V3_At Risk 16-19 yrs V3_At Risk 20-24 yrs V3_At Risk 20-24 yrs V3_At Risk 30-34 yrs V3_At Risk 35-39 yrs V3_At Risk 35-39 yrs V3_At Risk 40-44 yrs V3_At Risk 40-44 yrs V3_At Risk 55-59 yrs V3_At Risk 55-59 yrs V3_At Risk 55-59 yrs V3_At Risk 60-64 yrs V3_At Risk 60-64 yrs V3_At Risk 60-67 yrs V3_At Risk 60-67 yrs V3_At Risk 70-74 yrs V3_At Risk 75-79 yrs V3_At Risk 80+ yrs V3_Religious/Spiritual Leaders V3_Frontline/essential workers (when subcategories not specified) V3_Primary and secondary school students V3_Crowded/communal living conditions (dormitories for migrant workers, temporary accommodation)			
V3_General 80+ yrs V3_At Risk 16-19 yrs V3_At Risk 20-24 yrs V3_At Risk 20-24 yrs V3_At Risk 20-29 yrs V3_At Risk 20-39 yrs V3_At Risk 30-34 yrs V3_At Risk 40-44 yrs V3_At Risk 40-44 yrs V3_At Risk 40-44 yrs V3_At Risk 55-59 yrs V3_At Risk 55-59 yrs V3_At Risk 55-69 yrs V3_At Risk 60-64 yrs V3_At Risk 60-64 yrs V3_At Risk 70-74 yrs V3_At Risk 70-74 yrs V3_At Risk 75-79 yrs V3_At Risk 80+ yrs V3_At Risk 80+ yrs V3_Religious/Spiritual Leaders V3_Frontline/essential workers (when subcategories not specified) V3_Primary and secondary school students V3_Crowded/communal living conditions (dormitories for migrant workers, temporary accommodation)			
V3_General 80+ yrs V3_At Risk 16-19 yrs V3_At Risk 20-24 yrs V3_At Risk 25-29 yrs V3_At Risk 30-34 yrs V3_At Risk 30-34 yrs V3_At Risk 35-39 yrs V3_At Risk 40-44 yrs V3_At Risk 40-44 yrs V3_At Risk 50-54 yrs V3_At Risk 50-54 yrs V3_At Risk 50-64 yrs V3_At Risk 60-64 yrs V3_At Risk 65-69 yrs V3_At Risk 65-69 yrs V3_At Risk 67-74 yrs V3_At Risk 75-79 yrs V3_At Risk 80+ yrs V3_At Risk 80+ yrs V3_Religious/Spiritual Leaders V3_Frontline/essential workers (when subcategories not specified) V3_Primary and secondary school students V3_Crowded/communal living conditions (dormitories for migrant workers, temporary accommodation)			
V3_At Risk 16-19 yrs V3_At Risk 20-24 yrs V3_At Risk 25-29 yrs V3_At Risk 30-34 yrs V3_At Risk 30-34 yrs V3_At Risk 40-44 yrs V3_At Risk 45-49 yrs V3_At Risk 45-59 yrs V3_At Risk 50-54 yrs V3_At Risk 50-64 yrs V3_At Risk 60-64 yrs V3_At Risk 60-64 yrs V3_At Risk 60-64 yrs V3_At Risk 70-74 yrs V3_At Risk 70-79 yrs V3_At Risk 80+ yrs V3_Religious/Spiritual Leaders V3_Frontline/essential workers (when subcategories not specified) V3_Primary and secondary school students V3_Crowded/communal living conditions (dormitories for migrant workers, temporary accommodation)			
V3_At Risk 20-24 yrs V3_At Risk 25-29 yrs V3_At Risk 35-39 yrs V3_At Risk 40-44 yrs V3_At Risk 45-49 yrs V3_At Risk 50-54 yrs V3_At Risk 50-54 yrs V3_At Risk 55-59 yrs V3_At Risk 56-69 yrs V3_At Risk 65-69 yrs V3_At Risk 70-74 yrs V3_At Risk 75-79 yrs V3_At Risk 80+ yrs V3_At Risk 80+ yrs V3_Religious/Spiritual Leaders V3_Frontline/essential workers (when subcategories not specified) V3_Primary and secondary school students V3_Crowded/communal living conditions (dormitories for migrant workers, temporary accommodation)	V3_General 80+ yrs		
V3_At Risk 25-29 yrs V3_At Risk 30-34 yrs V3_At Risk 35-39 yrs V3_At Risk 40-44 yrs V3_At Risk 40-44 yrs V3_At Risk 50-54 yrs V3_At Risk 55-59 yrs V3_At Risk 60-64 yrs V3_At Risk 65-69 yrs V3_At Risk 70-74 yrs V3_At Risk 70-74 yrs V3_At Risk 70-79 yrs V3_At Risk 80+ yrs V3_At Risk 80+ yrs V3_Frontline/essential workers (when subcategories not specified) V3_Primary and secondary school students V3_Crowded/communal living conditions (dormitories for migrant workers, temporary accommodation)	V3_At Risk 16-19 yrs		
V3_At Risk 25-29 yrs V3_At Risk 30-34 yrs V3_At Risk 35-39 yrs V3_At Risk 40-44 yrs V3_At Risk 40-44 yrs V3_At Risk 50-54 yrs V3_At Risk 55-59 yrs V3_At Risk 60-64 yrs V3_At Risk 65-69 yrs V3_At Risk 70-74 yrs V3_At Risk 70-74 yrs V3_At Risk 70-79 yrs V3_At Risk 80+ yrs V3_At Risk 80+ yrs V3_Frontline/essential workers (when subcategories not specified) V3_Primary and secondary school students V3_Crowded/communal living conditions (dormitories for migrant workers, temporary accommodation)	V3 At Risk 20-24 yrs		
V3_At Risk 30-34 yrs V3_At Risk 40-44 yrs V3_At Risk 40-44 yrs V3_At Risk 40-54 yrs V3_At Risk 50-54 yrs V3_At Risk 55-59 yrs V3_At Risk 60-64 yrs V3_At Risk 65-69 yrs V3_At Risk 70-74 yrs V3_At Risk 75-79 yrs V3_At Risk 80+ yrs V3_At Risk 80+ yrs V3_Frontline/essential workers (when subcategories not specified) V3_Primary and secondary school students V3_Crowded/communal living conditions (dormitories for migrant workers, temporary accommodation)			
V3_At Risk 35-39 yrs V3_At Risk 40-44 yrs V3_At Risk 45-49 yrs V3_At Risk 50-54 yrs V3_At Risk 50-54 yrs V3_At Risk 60-64 yrs V3_At Risk 65-69 yrs V3_At Risk 65-69 yrs V3_At Risk 70-74 yrs V3_At Risk 75-79 yrs V3_At Risk 80+ yrs V3_Religious/Spiritual Leaders V3_Frontline/essential workers (when subcategories not specified) V3_Primary and secondary school students V3_Crowded/communal living conditions (dormitories for migrant workers, temporary accommodation)			
V3_At Risk 40-44 yrs V3_At Risk 45-49 yrs V3_At Risk 50-54 yrs V3_At Risk 55-59 yrs V3_At Risk 60-64 yrs V3_At Risk 65-69 yrs V3_At Risk 70-74 yrs V3_At Risk 75-79 yrs V3_At Risk 80+ yrs V3_Religious/Spiritual Leaders V3_Frontline/essential workers (when subcategories not specified) V3_Primary and secondary school students V3_Crowded/communal living conditions (dormitories for migrant workers, temporary accommodation)			
V3_At Risk 45-49 yrs V3_At Risk 50-54 yrs V3_At Risk 55-59 yrs V3_At Risk 60-64 yrs V3_At Risk 65-69 yrs V3_At Risk 70-74 yrs V3_At Risk 75-79 yrs V3_At Risk 80+ yrs V3_Religious/Spiritual Leaders V3_Frontline/essential workers (when subcategories not specified) V3_Primary and secondary school students V3_Crowded/communal living conditions (dormitories for migrant workers, temporary accommodation)			
V3_At Risk 50-54 yrs V3_At Risk 55-59 yrs V3_At Risk 60-64 yrs V3_At Risk 65-69 yrs V3_At Risk 70-74 yrs V3_At Risk 75-79 yrs V3_At Risk 80+ yrs V3_Religious/Spiritual Leaders V3_Frontline/essential workers (when subcategories not specified) V3_Primary and secondary school students V3_Crowded/communal living conditions (dormitories for migrant workers, temporary accommodation)			
V3_At Risk 55-59 yrs V3_At Risk 60-64 yrs V3_At Risk 65-69 yrs V3_At Risk 70-74 yrs V3_At Risk 75-79 yrs V3_At Risk 80+ yrs V3_Religious/Spiritual Leaders V3_Frontline/essential workers (when subcategories not specified) V3_Primary and secondary school students V3_Crowded/communal living conditions (dormitories for migrant workers, temporary accommodation)			
V3_At Risk 60-64 yrs V3_At Risk 65-69 yrs V3_At Risk 70-74 yrs V3_At Risk 75-79 yrs V3_At Risk 80+ yrs V3_Religious/Spiritual Leaders V3_Frontline/essential workers (when subcategories not specified) V3_Primary and secondary school students V3_Crowded/communal living conditions (dormitories for migrant workers, temporary accommodation)			
V3_At Risk 65-69 yrs V3_At Risk 70-74 yrs V3_At Risk 75-79 yrs V3_At Risk 80+ yrs V3_Religious/Spiritual Leaders V3_Frontline/essential workers (when subcategories not specified) V3_Primary and secondary school students V3_Crowded/communal living conditions (dormitories for migrant workers, temporary accommodation)			
V3_At Risk 70-74 yrs V3_At Risk 75-79 yrs V3_At Risk 80+ yrs V3_Religious/Spiritual Leaders V3_Frontline/essential workers (when subcategories not specified) V3_Primary and secondary school students V3_Crowded/communal living conditions (dormitories for migrant workers, temporary accommodation)			
V3_At Risk 70-74 yrs V3_At Risk 75-79 yrs V3_At Risk 80+ yrs V3_Religious/Spiritual Leaders V3_Frontline/essential workers (when subcategories not specified) V3_Primary and secondary school students V3_Crowded/communal living conditions (dormitories for migrant workers, temporary accommodation)	V3_At Risk 65-69 yrs		
V3_At Risk 75-79 yrs V3_At Risk 80+ yrs V3_Religious/Spiritual Leaders V3_Frontline/essential workers (when subcategories not specified) V3_Primary and secondary school students V3_Crowded/communal living conditions (dormitories for migrant workers, temporary accommodation)			
V3_At Risk 80+ yrs V3_Religious/Spiritual Leaders V3_Frontline/essential workers (when subcategories not specified) V3_Primary and secondary school students V3_Crowded/communal living conditions (dormitories for migrant workers, temporary accommodation)			
V3_Religious/Spiritual Leaders V3_Frontline/essential workers (when subcategories not specified) V3_Primary and secondary school students V3_Crowded/communal living conditions (dormitories for migrant workers, temporary accommodation)			
V3_Frontline/essential workers (when subcategories not specified) V3_Primary and secondary school students V3_Crowded/communal living conditions (dormitories for migrant workers, temporary accommodation)			
(when subcategories not specified) V3_Primary and secondary school students V3_Crowded/communal living conditions (dormitories for migrant workers, temporary accommodation)			
specified) V3_Primary and secondary school students V3_Crowded/communal living conditions (dormitories for migrant workers, temporary accommodation)			
V3_Primary and secondary school students V3_Crowded/communal living conditions (dormitories for migrant workers, temporary accommodation)			
school students V3_Crowded/communal living conditions (dormitories for migrant workers, temporary accommodation)			
V3_Crowded/communal living conditions (dormitories for migrant workers, temporary accommodation)			
conditions (dormitories for migrant workers, temporary accommodation)	school students		
conditions (dormitories for migrant workers, temporary accommodation)	V3_Crowded/communal livina		
migrant workers, temporary accommodation)			
accommodation)			
vo_remary education students			
<u> </u>	vo_remary education students	 	

	V3_ Government officials V3_ Refugees/migrants			
V 4		Reports the existence of a requirement to be vaccinated	Binary	Blank – no data 0 - no requirement 1 – requirement
	V4_A† Risk 65-69 yrs V4_A† Risk 70-74 yrs			

V4_Government officials V4 Refugees/migrants
--

Miscellaneous

ID	Name	Description	Measureme nt	Coding instructions
M 1	Misc. wild card	Record policy announcements that do not fit anywhere else	Free text	Note unusual or interesting interventions that you think are worth flagging. Include relevant documentation.

Calculation of policy indices

The composition and calculation of our indices is updated from time-to-time. Please refer to our GitHub repository for the most up-to-date technical documentation: https://github.com/OxCGRT/covid-policy-tracker/blob/master/documentation/index_methodology.md

Policy indices

All of our indices are simple averages of the individual component indicators. This is described in equation 1 below where k is the number of component indicators in an index and l_i is the sub-index score for an individual indicator.

(1)
$$index = \frac{1}{k} \sum_{j=1}^{k} I_j$$

The different indices are comprised as follows:

Index	k	C 1	C 2	C 3	C 4	C 5	C 6	C 7	C 8	El	E2	E3	E4	Н1	H2	НЗ	H4	H5	Н6	H7	Н8	M 1	V1	V2	V3	V4
Government response index	16	x	х	х	х	х	х	х	х	х	х			х	х	х			х	х	х					
Containment and health index	14	x	x	×	x	x	x	×	×					×	x	×			X	X	X					
Stringency index	9	х	x	X	х	X	X	X	X					×												
Economic support index	2									X	Х															
Legacy stringency index (see end of doc)	7	x	x	>	Ś	х	Ś	Ś	х					х												

Two versions of each indicator are present in the database. A regular version which will return null values if there is not enough data to calculate the index, and a "display" version which will extrapolate to smooth over the last seven days of the index based on the most recent complete data. This is explained below.

In the demo differentiated coding csv, we publish four values for the GRI, SI, and CHI. Further information is provided in documentation on the OxCGRT Glthub Scratchpad.²¹

²¹ https://github.com/OxCGRT/covid-policy-scratchpad

Calculating sub-index scores for each indicator

All of the indices use ordinal indicators where policies are ranked on a simple numerical scale. The project also records six indicators – E3, E4, H4, H5, V1, V2, V3, V4 and M1 – that are not used in our index calculations.

Some indicators – C1-C7, E1 and H1, H6, H7, and H8– have an additional binary flag variable that can be either 0 or 1. For C1-C7, H1 and H6 this corresponds to the geographic scope of the policy. For E1, this flag variable corresponds to the sectoral scope of income support. For H7, this flag variable corresponds to whether the individual or government is funding the vaccination.

The codebook has details about each indicator and what the different values represent.

Because different indicators (j) have different maximum values (N_i) in their ordinal scales, and only some have flag variables, each sub-index score must be calculated separately. The different indicators are:

Indicator	Max value (N_j)	Flag? (F _i)
C1	3 (0, 1, 2, 3)	Yes=1
C2	3 (0, 1, 2, 3)	Yes=1
C3	2 (0, 1, 2)	Yes=1
C4	4 (0, 1, 2, 3, 4)	Yes=1
C5	2 (0, 1, 2)	Yes=1
C6	3 (0, 1, 2, 3)	Yes=1
C7	2 (0, 1, 2)	Yes=1
C8	4 (0, 1, 2, 3, 4)	No=0
El	2 (0, 1, 2)	Yes=1
E2	2 (0, 1, 2)	No=0
H1	2 (0, 1, 2)	Yes=1
H2	3 (0, 1, 2, 3)	No=0
Н3	2 (0, 1, 2)	No=0

H6	4 (0, 1, 2, 3, 4)	Yes = 1
H7	5 (0, 1, 2, 3, 4, 5)	Yes=1
H8	3 (0, 1, 2, 3)	Yes=1

Each sub-index score (I) for any given indicator (j) on any given day (t), is calculated by the function described in equation 2 based on the following parameters:

- the maximum value of the indicator (N_i)
- whether that indicator has a flag (F_i =1 if the indicator has a flag variable, or 0 if the indicator does not have a flag variable)
- the recorded policy value on the ordinal scale $(v_{i,t})$
- the recorded binary flag for that indicator, if that indicator has a flag $(f_{j,t})$

This normalises the different ordinal scales to produce a sub-index score between 0 and 100 where each full point on the ordinal scale is equally spaced. For indicators that do have a flag variable, if this flag is recorded as 0 (i.e. if the policy is geographically targeted or for E1 if the support only applies to informal sector workers) then this is treated as a half-step between ordinal values.

Note that the database only contains flag values if the indicator has a non-zero value. If a government has no policy for a given indicator (i.e. the indicator equals zero) then the corresponding flag is blank/null in the database. For the purposes of calculating the index, this is equivalent to a sub-index score of zero. In other words, $l_{j,t}$ =0 if $v_{j,t}$ =0.

(2)
$$I_{j,t} = 100 \frac{v_{j,t} - 0.5(F_j - f_{j,t})}{N_j}$$

Here is an explicit example of the calculation for a given country on a single day:

Indicator	V _{j,†}	f _{j,t}
C1	2	1
C2	No data	no data
C3	2	0
C4	2	0
C5	0	null
C6	1	0

Nj	F j
3	yes=1
3	yes=1
2	yes=1
4	yes=1
2	yes=1
3	yes=1

I _{j,t}	
	66.67
	0.00
	75.00
	37.50
	0.00
	16.67

C7	1	1
C8	3	N/A
E1	2	0
E2	2	N/A
Н1	2	0
H2	3	N/A
Н3	2	N/A
H6	2	0
H7	2	1
H8	2	1

2	yes=1
4	no=0
2	yes=1
2	no=0
2	yes=1
3	no=0
2	no=0
4	yes=1
5	Yes=1
3	Yes=1

50.00
75.00
75.00
100.00
75.00
100.00
100.00
37.50
40.00
66.66

Index	
Government response	57.18
Containment and health	52.86
Stringency	43.98
Economic support	87.50

Dealing with gaps in the data for display purposes

Because data are updated on twice-weekly cycles, but not every country is updated in every cycle, recent dates may be prone to missing data. If fewer than k-l indicators are present for an index on any given day, the index calculation is rejected and no value is returned. For the economic support indicator, where k=2, the index calculation is rejected if either of the two indicators are missing.

To increase consistency of recent data points which are perhaps mid contribution, index values pertaining to the past seven days are rejected if they have fewer policy indicators than another day in the past seven days, i.e. if there is another recent data point with all k indicators included, then no index will be calculated for dates with k-1.

Further, we produce two versions of each index. One with the raw calculated index values, plus we produce a "display" version which will "smooth" over gaps in the last seven days, populating each date with the last available "good" data point.

For example, the date at the time of writing was 22 May. The table below gives an example of which index calculations would be rejected based on the number of policy indicators with data on each data. In this table, we will consider the overall government response index where k=13.

Date	No. of valid indicators	No. of indicators in index (k)	Raw index	"Display" index
10/05/2020	11	13	null	null
11/05/2020	12	13	60	60
12/05/2020	10	13	null	null
13/05/2020	13	13	65	65
14/05/2020	10	13	null	null
15/05/2020	10	13	null	null
16/05/2020	10	13	null	65
17/05/2020	13	13	70	70
18/05/2020	13	13	75	75
19/05/2020	12	13	null	75
20/05/2020	12	13	null	75
21/05/2020	6	13	null	75
22/05/2020 (today)	4	13	null	75

<u>Legacy stringency index</u>

We also report a legacy stringency index that approximates the logic of the first version of the Stringency Index, which only had seven components under our old database structure with the old indicators \$1-\$7. We generally do not recommend using this legacy index, but it may be useful for continuity purposes.

The legacy indicator only uses seven indicators, and it chooses a single indicator between C3 and C4, and between C6 and C7, selecting whichever of those pairs

provides a higher sub-index score. This is because C3 and C4 aim to measure the information previously measured by S3, and similarly for C6, C7 and the old S6. This method, shown in equation 3, faithfully recreates the logic of the old stringency index.

(3)
$$SI_{legacy} = \frac{1}{7} (I_{C1} + I_{C2} + max(I_{C3}, I_{C4}) + I_{C5} + max(I_{C6}, I_{C7}) + I_{C8} + I_{H1})$$

The individual sub-index scores for the legacy index are calculated through a slightly different formula to the one described in equation 2 above. This formula is described in equation 4 below (with a separate formula for C8, the only indicator in this index without a flagged variable).

(4)
$$I_{j,t} = 100 \left(\frac{v_{j,t} + f_{j,t}}{N_j + 1} \right) \quad | \quad I_{C8,t} = 100 \left(\frac{v_{C8,t}}{N_{C8}} \right)$$